

"The subject of cosmic rays is unique in modern physics for the minuteness of the phenomena the delicacy of the observations the adventurous excursions of the observers the subtlety of the analysis the grandeur of the inferences"

(from Bruno Rossi, "Cosmic Rays", epigraph)

COSMIC RAY DETECTION

Piera L. Ghia (LPNHE-CNRS, Paris)

Outline

(The minuteness of the phenomena - The grandeur of the inferences)

Ia. Cosmic Rays: what do we know? 1b. Cosmic rays: how do we detect them?

The delicacy of the observations - The adventurous excursions of the observers) II. CR detection and detectors: the early days

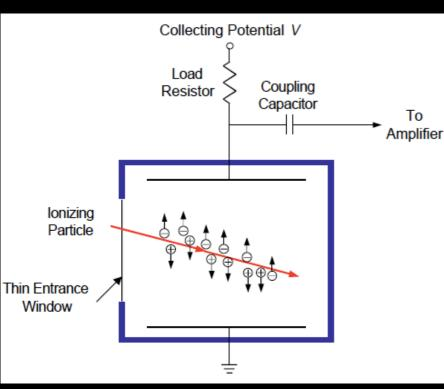
III. Direct detection of CRs: balloon- and space-borne experiments IV. Indirect detection of CRs: extensive-air showers (EAS) arrays

> (The delicacy of the observations - The subtlety of the analysis) V. From EAS observables to CR parameters VI. An exemplary case: The Pierre Auger Observatory

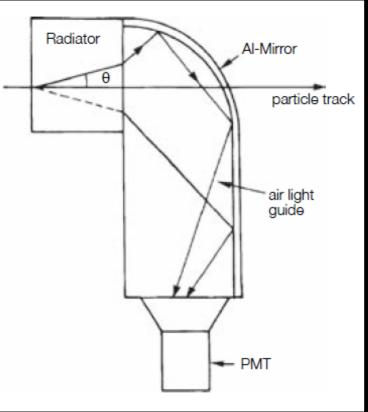
A short recap

How do we study cosmic rays? (by being a little bit adventurous and by doing delicate measurements ;-)

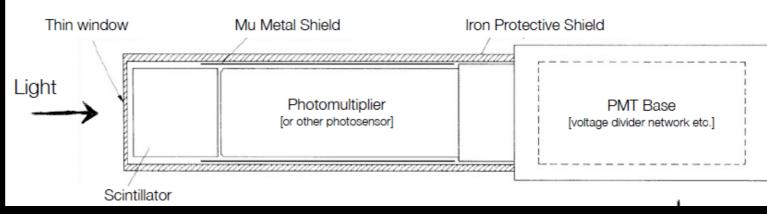
COSMIC RAY DETECTORS ARE PARTICLE DETECTORS...



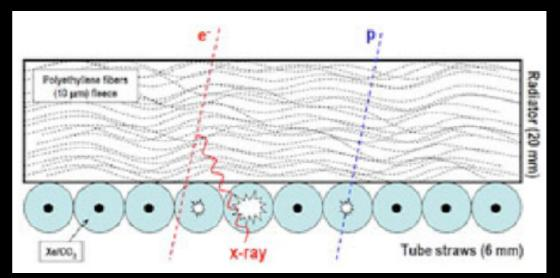
IONIZATION



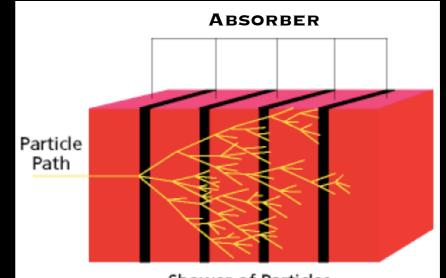




SCINTILLATORS+PMTS



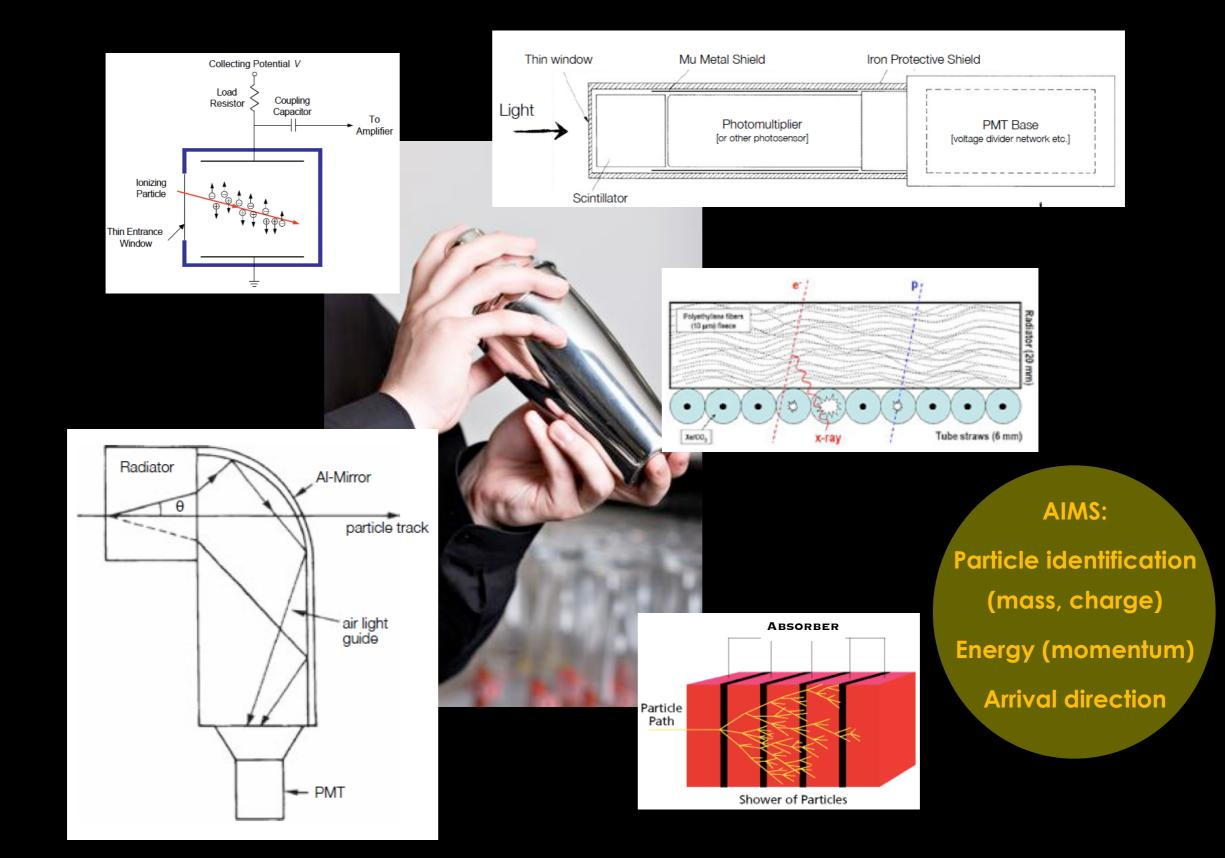
TRANSITION RADIATION



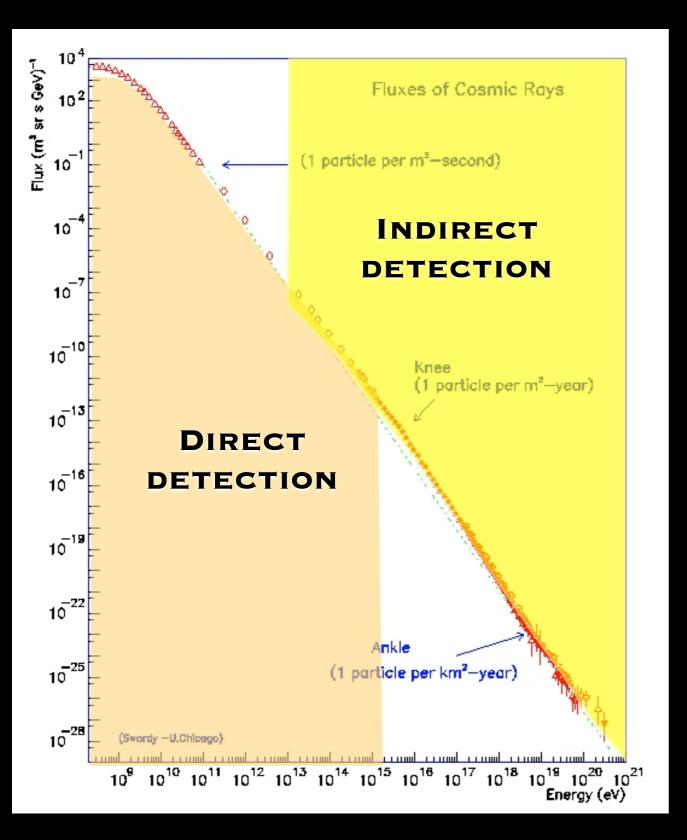
Shower of Particles

CALORIMETERS

...ASSEMBLED INTO COSMIC RAY TELESCOPES...



...WHOSE LOCATION IS DICTATED BY THE CR FLUX



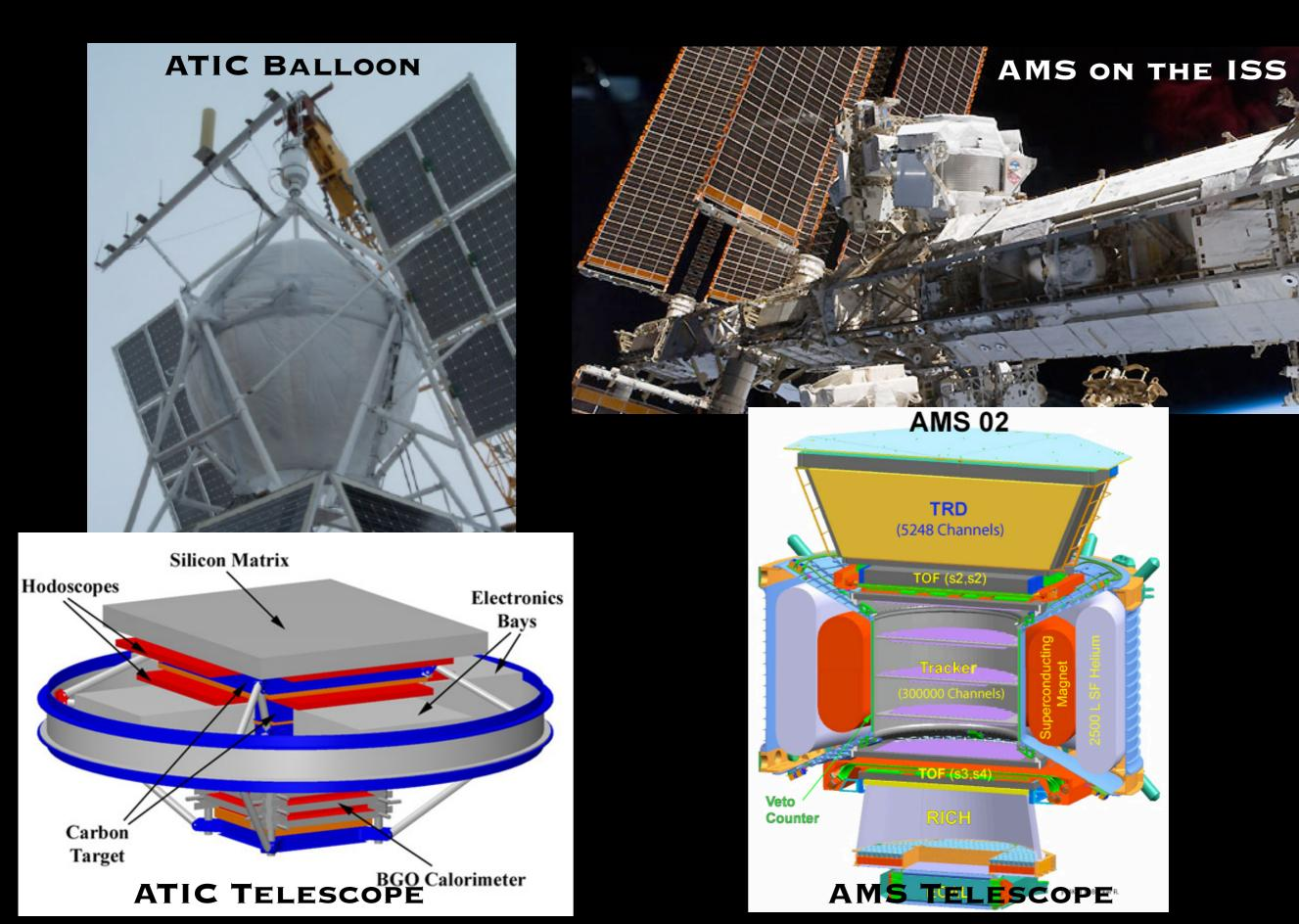
Low-energy CRs: rather high flux (1/ m² s) but absorbed in the upper atmosphere. Direct detection (top of the atmosphere or in space)

Balloons Rockets Satellites

High energy cosmic rays: very rare (1/km² y), but "penetrating" up to ground (atmospheric air-showers). Indirect detection: long-lived large arrays (ground level)

Large telescopes Extensive Air showers arrays

THEY CAN BE PLACED EITHER IN SPACE...



...OR ON EARTH: TODAY'S LECTURE :-)

(The minuteness of the phenomena - The grandeur of the inferences) Ia. Cosmic Rays: what do we know? 1b. Cosmic rays: how do we detect them?

(The delicacy of the observations - The adventurous excursions of the observers) II. CR detection and detectors: the early days

III. Direct detection of CRs: balloon- and space-borne experiments

IV. Indirect detection of CRs: extensive-air showers (EAS) arrays

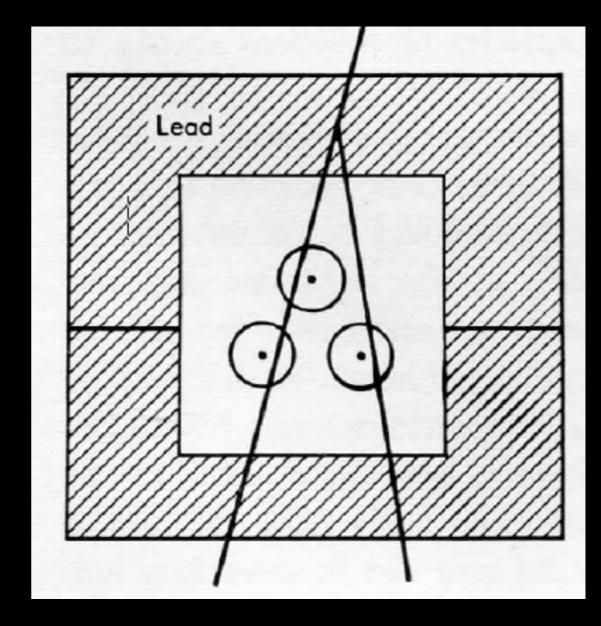
(The delicacy of the observations - The subtlety of the analysis)

V. From EAS observables to CR parameters VI. An exemplary case: The Pierre Auger Observatory The delicacy of the observations The adventurous excursions of the observers

Indirect detection of cosmic rays: Extensive Air Showers (EAS) arrays

At the beginning of 1930s, Rossi already suspected the production of secondary particles by cosmic rays in matter, and saw the first hints of atmospheric showers

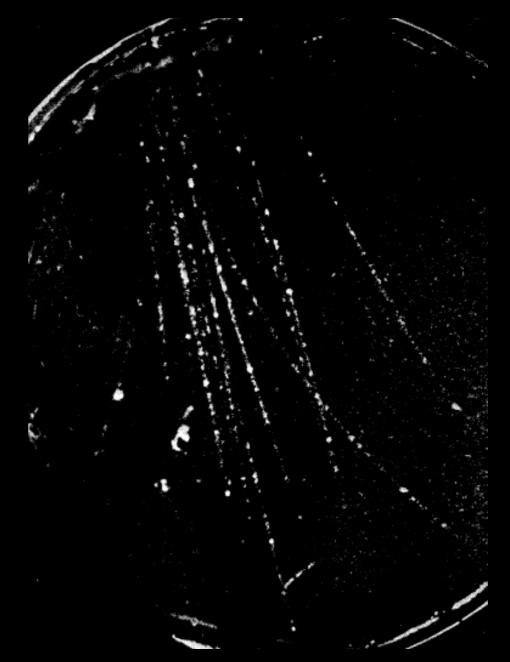
Rossi placed three G-M counters in a triangular array. The three counters could not be discharged by a single particle travelling in straight line. Yet, even when completely surrounded by lead the array recorded coincidences. The coincidence rate fell ALMOST to zero when the upper lead was removed. The coincidences could only have been the result of two or more ionizing particles emerging simultaneously from the lead. Coincidences were present also without lead: it later turned out that this effect was due to the production of secondary CRs in atmosphere



...REMINDER (FROM MONDAY)... Counter-controlled cloud chamber

To be detected, particles must traverse the cloud chamber at some time during the expansion phase. If the particle enters the chamber too soon, the ions will diffuse away before the gas is cooled. If the particle enters too late, the gas will warm up before the ion trail is formed.

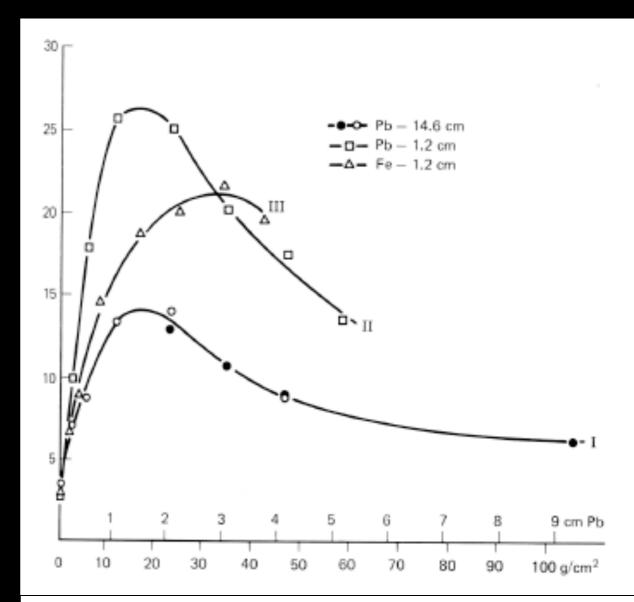
In many early experiments, cloud chambers were triggered randomly. It was a lucky accident when a cosmic ray happened to pass the chamber during the sensitive time.



With their new cloud chamber, in 1933 Blackett and Occhialini observed tracks of many particles that clearly resulted from the interaction of a single high-energy cosmic ray somewhere near the chamber. The discovery of these "showers" marked another milestone in CR research.

Sixteen separate tracks enter the chamber at the same time: they originate above the chamber. Positive and negative particles (differently curved by the magnet) are present (Blackett and Occhialini, 1933)

At the beginning of 1930s, Rossi already suspected the production of secondary particles by cosmic rays in matter, and saw the first hints of atmospheric showers



Rossi's transition curves. The curves I-III refer to measurements with Pb and Fe absorbers placed at distances above the counters

Rossi observed a rapid increase of triple coincidences

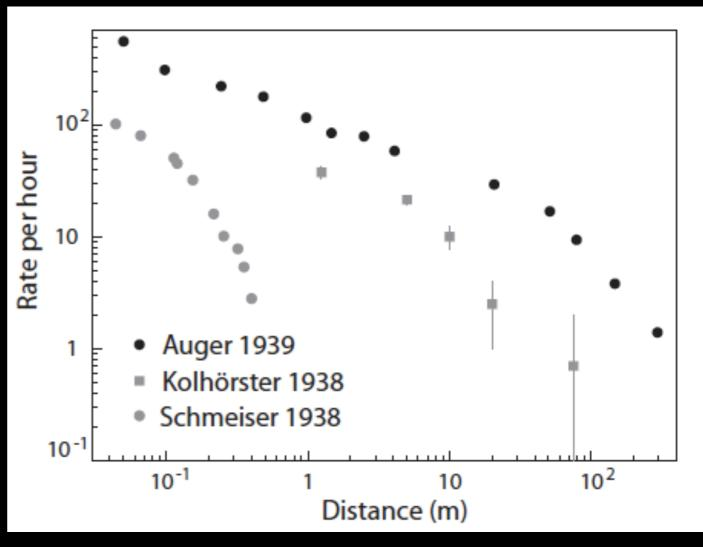
in a triangular arrangement of Geiger counters when some centimetres

of lead was placed above. Only with further increasing absorber

thickness did the coincidence rate start to decline. Rossi correctly concluded that soft secondary particles were produced by cosmic particles entering the material. These secondary particles then suffer increasing absorption with increasing total thickness

Schmeiser and Bothe pointed out that Rossi's transition curve implied the occurrence of showers in air and showed that particles in air showers had separations up to 40 cm. Independently, Kolhorster et al. reported data on the rate at which coincidences between a pair of Geiger counters fell as a function of separation

Despite the work of Rossi and the two German groups, credit for the discovery of extensive air showers is usually given to Pierre Auger . His observation depended on the electronic developments by Roland Maze who improved the resolving time of coincidences (1938). They found that the chance rate between two counters separated by some distance greatly exceeded the chance rate expected from the resolving time of the new circuit. They estimated an energy of about $\approx 10^{15}$ eV for the primary particle!!!



The discovery of extensive air showers: Decoherence curves measured with Geiger counters separated up to 300 m distance.

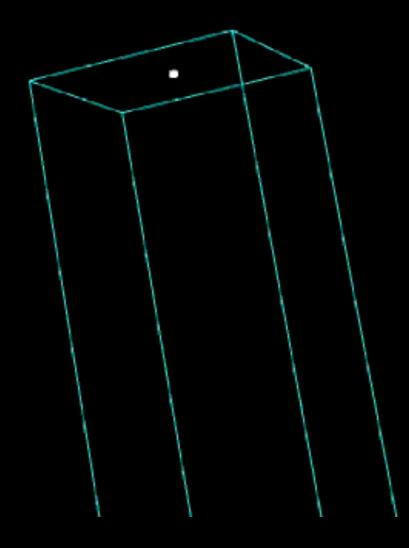
Several groups, including Auger's, verified the inferences drawn from the Geiger counter observations using cloud chambers.

Contraction of the C. Company 3.5 9.5 A TA SALAR AND A TA - ALL THE MAR

Image of a shower, as seen in a cloud chamber at 3027 m altitude, Fretter 1949 (primary proton of ≈ 10 GeV)

Work by Auger and his colleagues using cloud chambers triggered by arrays of Geiger counter allowed features of air showers to be understood relatively quickly. By the late 1930s it was known that air showers contained hadronic particles, muons and electrons and major advances in understanding took place in the late 1940s and early 1950s after the existence of two charged and one neutral pion was established and it was recognised that muons were secondary to charged pions. The features visible in this photograph, except for scale, are extremely similar to those present when a high-energy particle enters the earth's atmosphere and creates a shower.

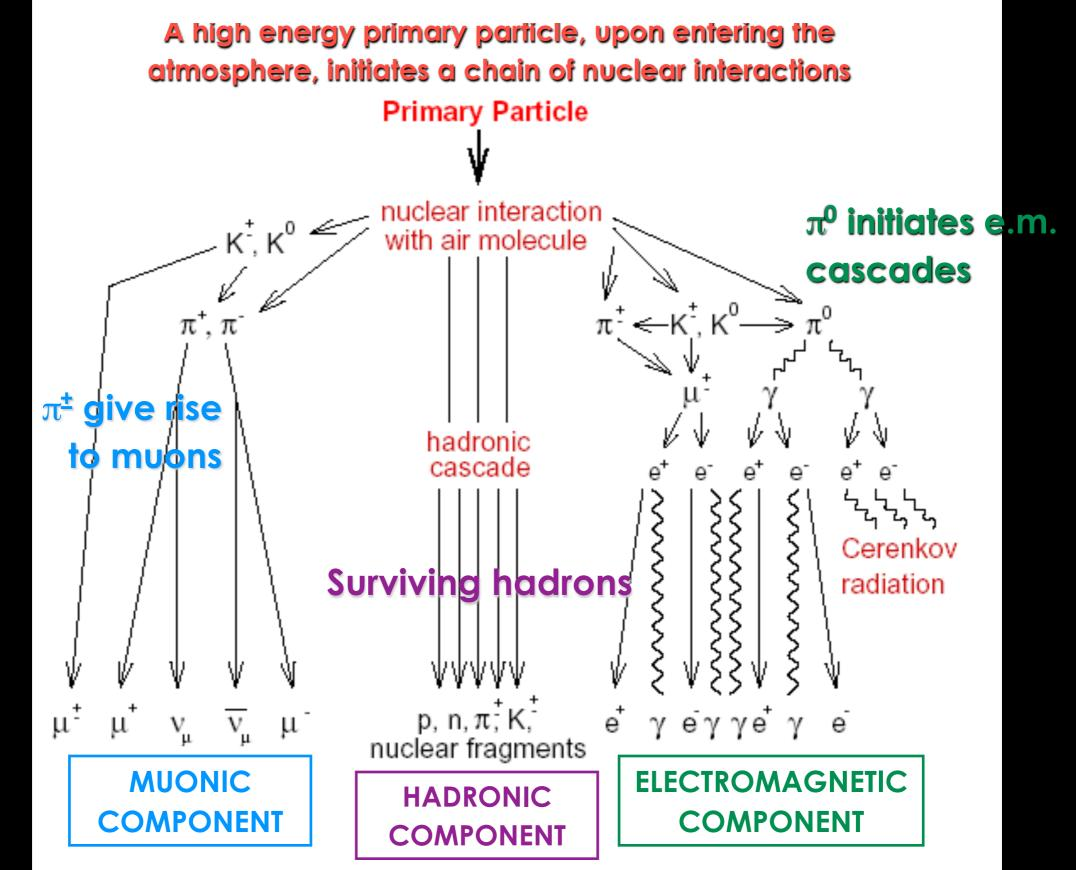
EXTENSIVE AIR SHOWERS



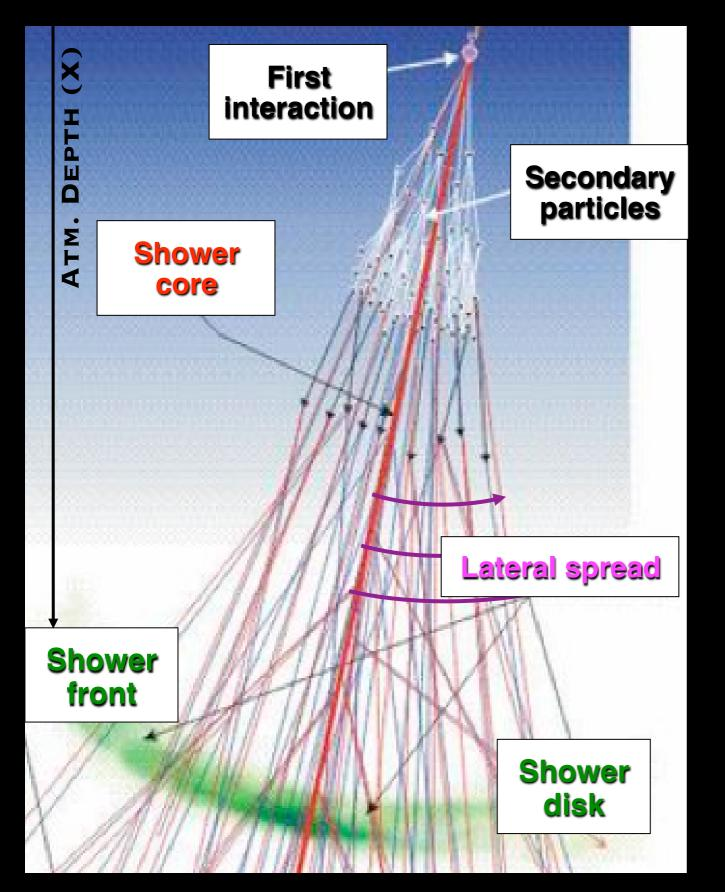
Credit Cosmos Group, Univ. Chicago

There is no way of studying the high-energy region of the cosmic-ray spectrum other than by observing air showers. The atmosphere is used as an inhomogeneous calorimeter. Extensive air showers can be detected over an extended area. Large effective area of detection compensates the smallness of flux

EXTENSIVE AIR SHOWERS



EAS LATERAL DEVELOPMENT

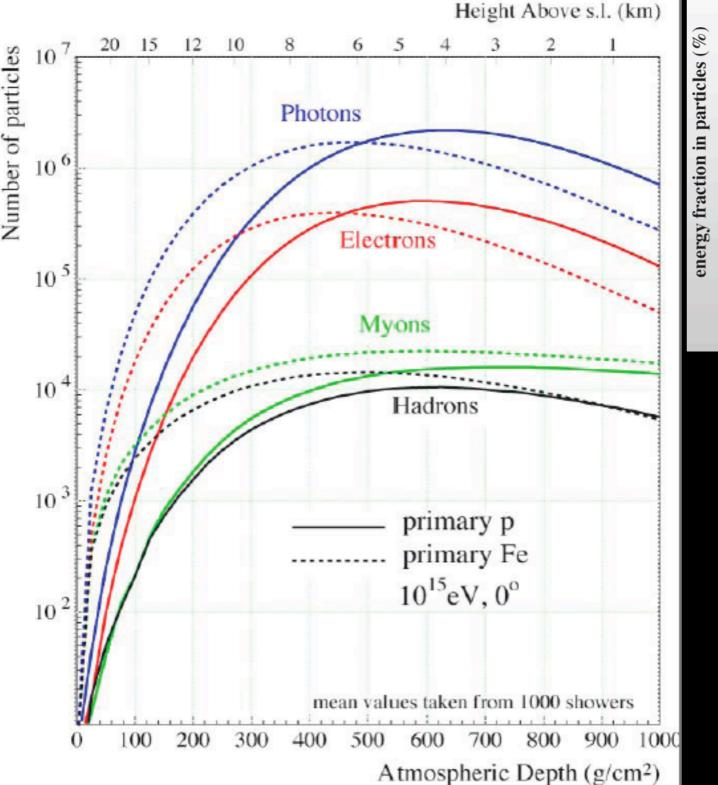


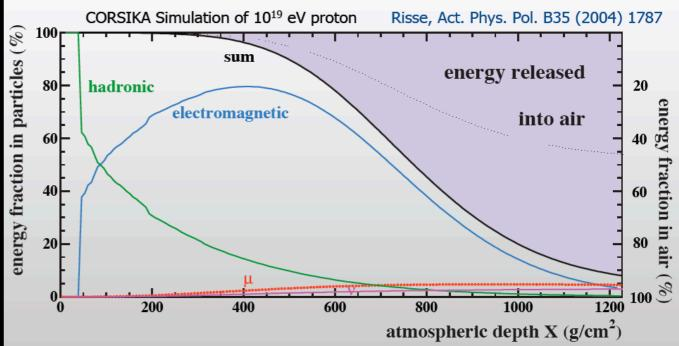
Secondary particles form a narrow "bundle": the shower core

Initial transverse momentum and multiple scattering in atmosphere causes particles to spread out laterally from the core -> lateral distribution: particle density is greatest at the core and it decreases with increasing distance from it

Due to different path lengths and velocities across the atmosphere shower particles are distributed over a wide area in a thin curved disk

EAS LONGITUDINAL DEVELOPMENT






90% of the primary energy of the cosmic ray is dissipated in the atmosphere during shower development

The number of particles increases with atmospheric depth, reaches a maximum and then decreases (electrons attenuates more rapidly than muons)

RADIATION FROM SHOWER DEVELOPMENT



Cherenkov radiation: Electrons and positrons in the shower travel faster than the speed of light in air and emit Cherenkov radiation, mostly in the forward direction

Fluorescence radiation: The passage of air shower e.m. particles in atmosphere results in the excitation of the gas molecules (mostly nitrogen). Some of this excitation energy is emitted in the form of isotropic visible and UV radiation.

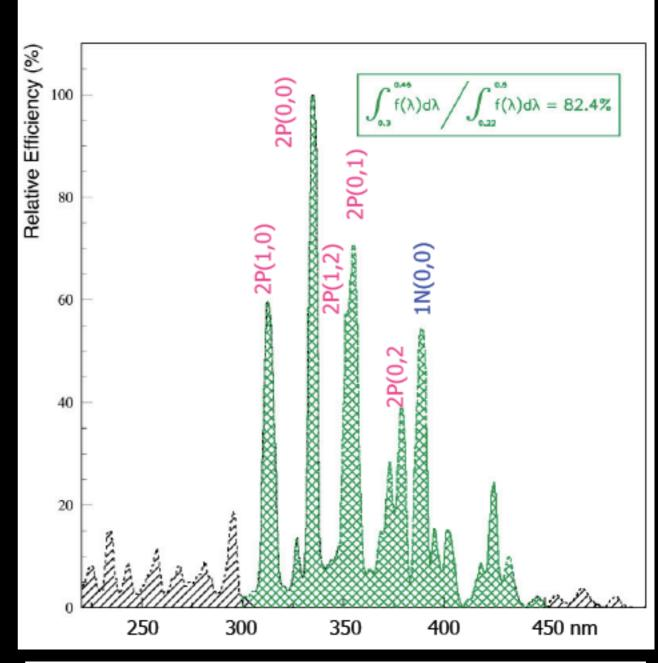
Radio emission: Air shower electrons and positrons are deflected in the Earth's magnetic field. Because of their relativistic velocities, they emit synchrotron radiation, beamed very sharply downwards, at radio frequencies below 100 MHz. Many sparkles together produce a bright radio flash

FLUORESCENCE RADIATION

Charged particles from EAS interact with Nitrogen molecules in air . The Nitrogen molecules get excited and they emit (when returning to their ground state) a typical radiation in the wavelength range between 300 nm to 400 nm.

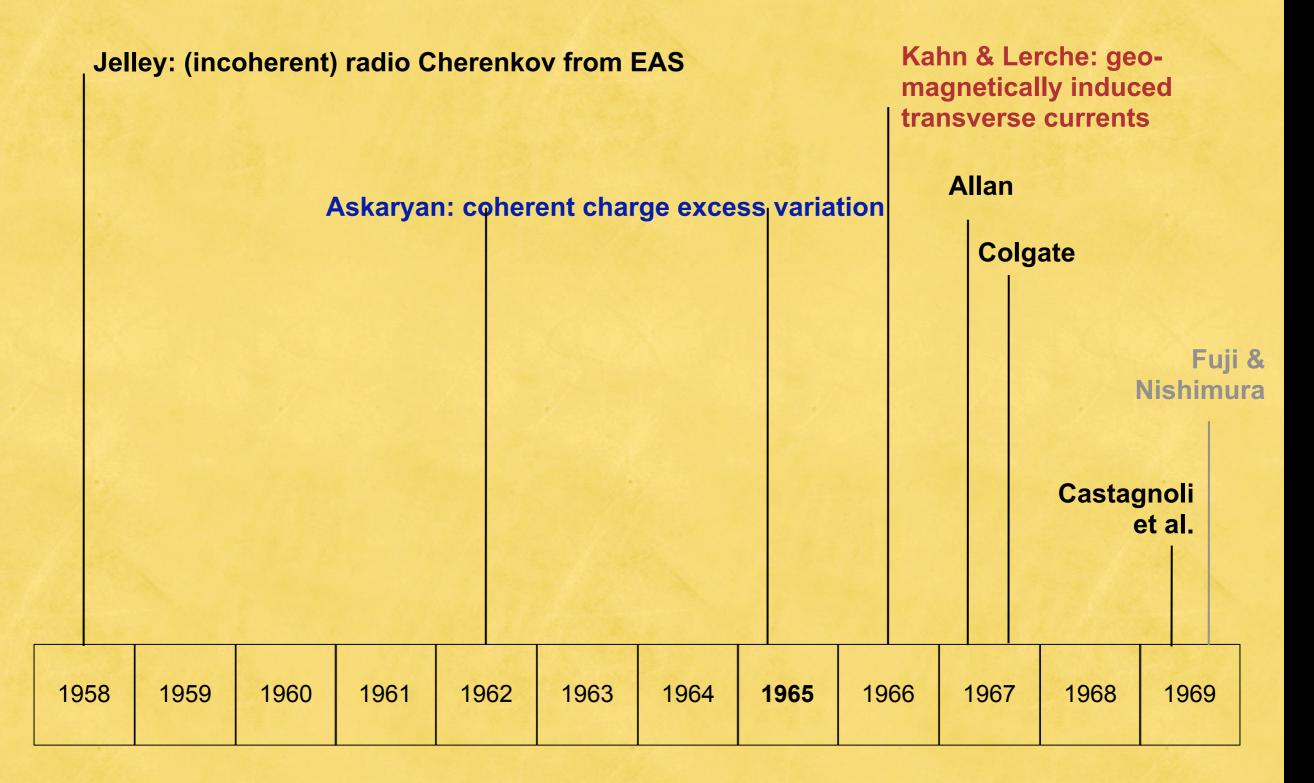
The fluorescence yield between 300 and 400 nm is approx. 4 photons per shower particle per metre of track in the atmosphere. This radiation (commonly called fluorescence light) is emitted isotropically. It can travel several kilometers throught the atmosphere and detected by an optical telescope, i.e., mirrors and PMTs, typically, equipped with fast response electronics (fluorescence detectors).

Only 0.5% of dE/dX goes into fluorescence. This technique can be exploited only at very high energies (above 10¹⁷ eV). Like the Cherenkov one, it has a low duty cycle (cloudless, moonless nights)



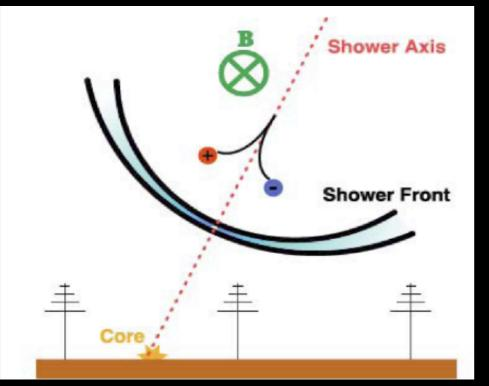
Fluorescence spectrum

RADIO EMISSION FROM EAS

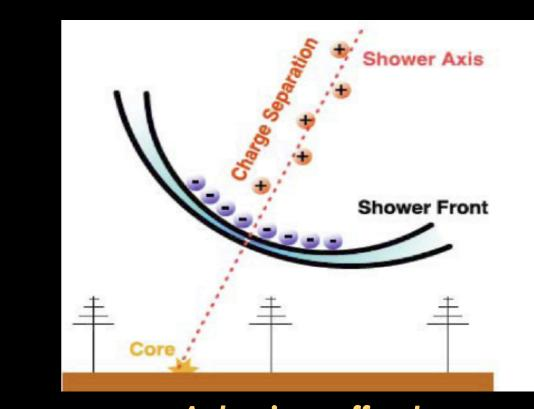


Jelley et al.: first experimental detection (1965)

RADIO EMISSION FROM EAS



Geomagnetic effect: deflection of charged particles in Earth's magnetic field (B). Electric current develops when the plasma moves through B. Radiation emitted by time varying electric current



Askarian effect: radio emission in the form of Cherenkov radiation. Due to the annihilation of positrons an excess of negative charge is created, producing Cherenkov radiation as it moves through the medium (air)

MICROWAVE EMISSION FROM EAS

Molecular Bremsstrahlung Emission

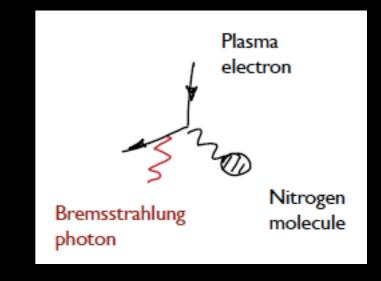
EAS particles dissipate energy through ionization. This produces a plasma with T(electrons) ~ 10^4 - 10^5 K

The low energy tail of free electrons produce Bremsstrahlung emission in microwave regime from scattering interactions with neutral air molecules.

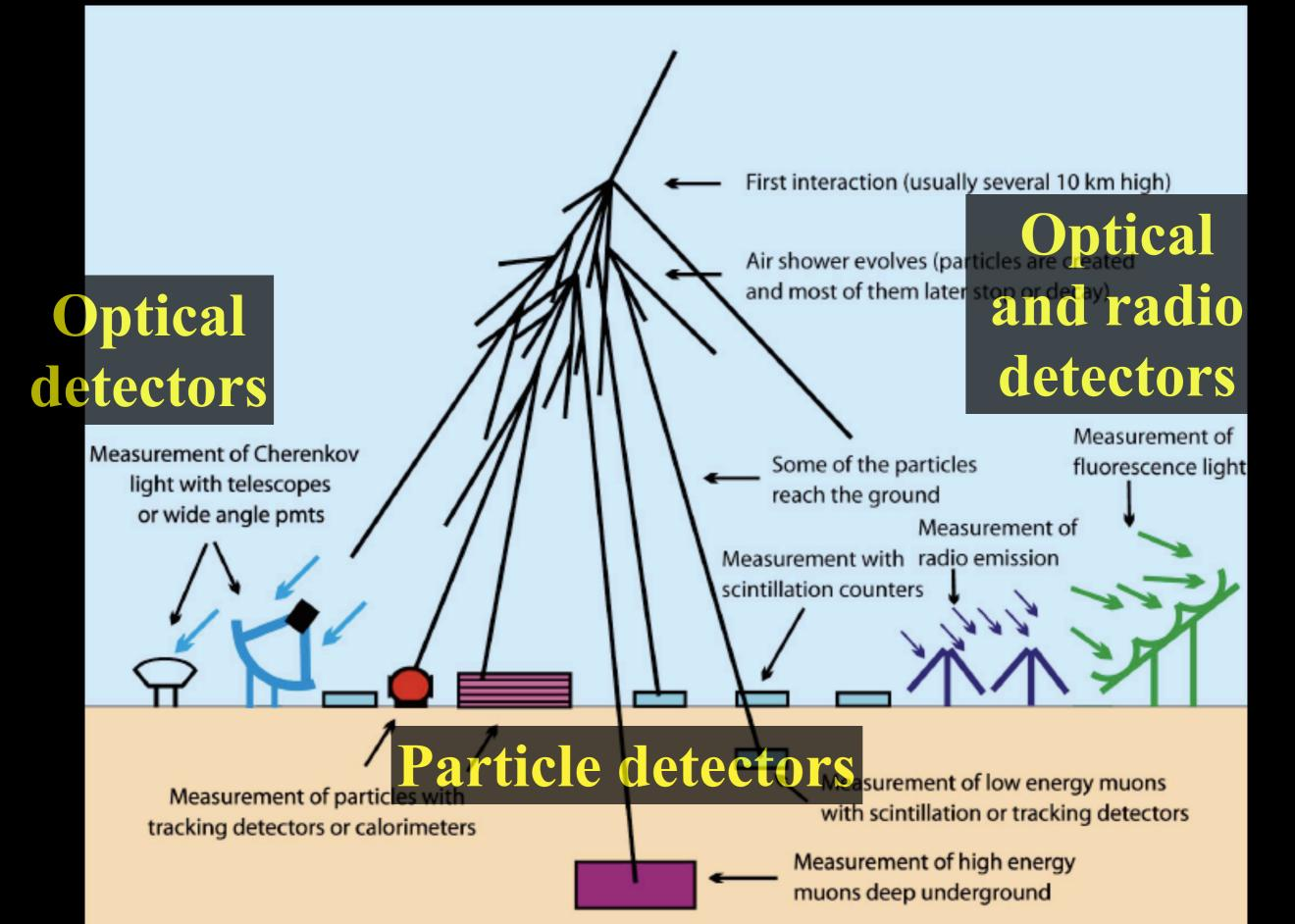
The emission is unpolarized and isotropic.

Potential exists for an FD-like detection technique capable of measuring the shower's longitudinal development with nearly 100% duty cycle, limited atmospheric effects and low cost (ability to cover large area)

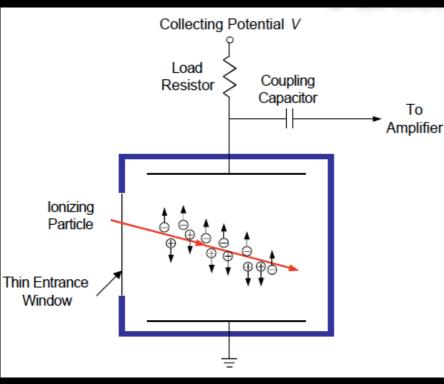
Observed in laboratory. First observation from showers too (2011)



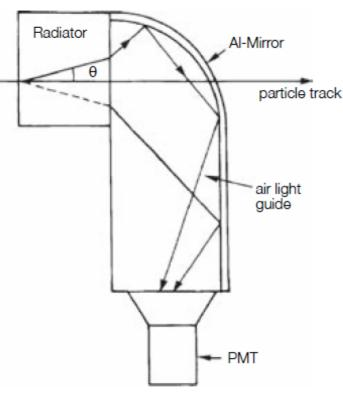
DIFFERENT DETECTORS FOR DIFFERENT EAS OBSERVABLES

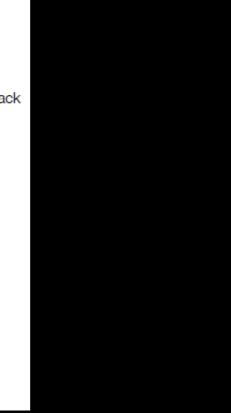


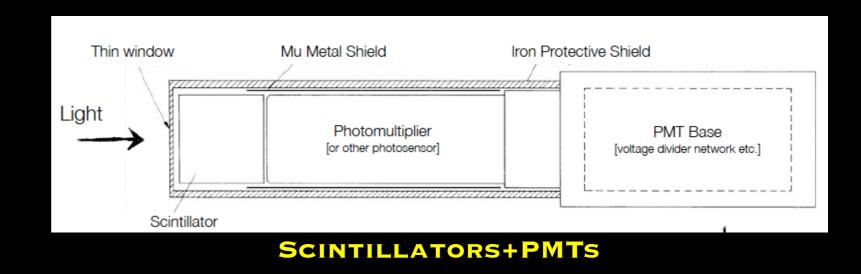
DIFFERENT DETECTORS FOR DIFFERENT EAS OBSERVABLES Particle detectors (100% duty cycle)

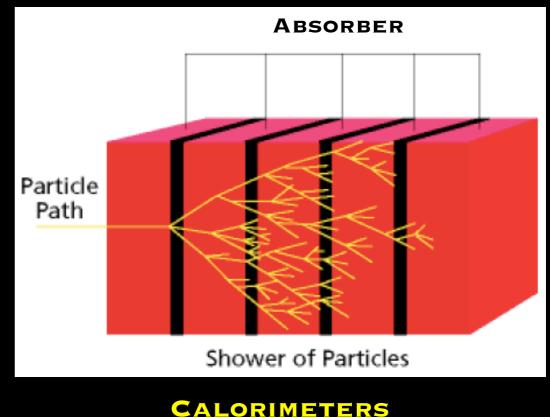


IONIZATION









CHERENKOV

DIFFERENT DETECTORS FOR DIFFERENT EAS OBSERVABLES Particle detectors (100% duty cycle)




IONIZATION (RPC) FOR ELECTRONS/PHOTONS AND MUONS



CHERENKOV (IN WATER) FOR ELECTRONS/PHOTONS AND MUONS

SCINTILLATORS+PMTS OR ELECTRONS/PHOTONS AND MUONS)



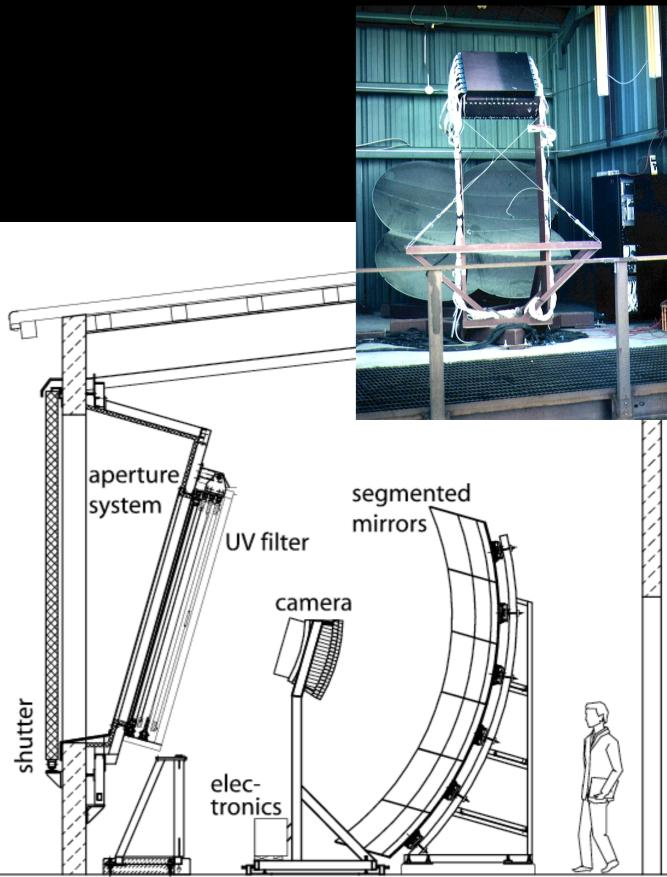


CALORIMETERS (FOR MUONS & HADRONS)

DIFFERENT DETECTORS FOR DIFFERENT EAS OBSERVABLES Optical detectors (10% duty cycle)

The light from Cherenkov or fluorescence emission is collected by a mirror or a lens and imaged on to a camera made by photosensors (PMTs). Each PMT receives light coming from a specific region of the sky.

When an EAS crosses the field of view of the telescope, It triggers some of the PMTs. Each triggered PMT records the trigger time and the intensity of the signal.



DIFFERENT DETECTORS FOR DIFFERENT EAS OBSERVABLES Radio detectors (100% duty cycle)

channel east

channel north


3500

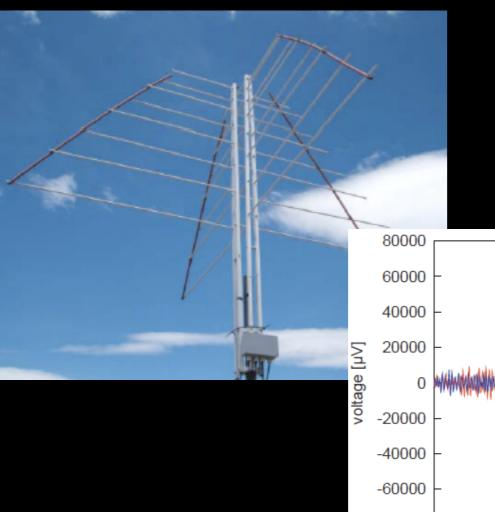
4000

4500

The measurement of the radio signal requires a detection device, i.e, a radio antenna. Typically, one detector station consists of two antennas that are aligned perpendicular to each other, to allow for a measurement of the signal in two polarisations (EW-NS). Antennas can be triggered by traditional EAS arrays, or self-trigger

ANTENNA TRIGGERED E PARTICLE DETECTORS





-80000

1500

2500

2000

3000

time [ns]

DETECTORS ARE ASSEMBLED INTO EAS "TELESCOPES" (ARRAYS)...



THE DI SHORE HIS STORE





... IN A WAY THAT DEPENDS ON THE ENERGY OF INTEREST

Choice of detectors spacing and array altitude impacts on energy threshold Total area of the array limits the maximum energy

At 10¹¹-10¹³ eV (superposition with DIRECT MEASUREMENTS)

Air showers are re-absorbed high in the atmosphere: very high altitude needed Air shower are "small": small spacing needed or full ground coverage (to go down to $\approx 10^{11} \text{ eV}$)

High fluxes: "small" areas sufficient

At 10¹⁴-10¹⁶ eV

Shower maximum still high in the atmosphere: moderate mountain altitude needed Moderate detector spacing needed (<100 m)

Rather low fluxes: moderately large areas needed (0.1 km²)

At 10¹⁷-10¹⁸ eV

Shower maximum deeper in atmosphere: sea level enough

Low fluxes: areas $\approx 1 \text{ km}^2$ needed (detector spacing $\approx 150 \text{ m}$)

Above 10¹⁸ eV

Extremely low fluxes: huge area needed ($\approx 1000 \text{ km}^2$)

Giant showers: spacing ≈ 1000 m adequate

N. B. Ideal detector: all (or many) of the shower components (multi-component, or hybrid, detector)

RECENT AND CURRENT EAS PARTICLE DETECTORS

AGASA [Akeno Giant Air Shower Array]

ARGO-YBJ: in Tibet

BAKSAN (Mt. Caucasus, Russia)

Buckland Park Extensive Air Shower Array (Australia) (operational 1971-1998)

CASA [Chicago Air Shower Array] (operational 1990-1998)

EAS-TOP (Italy, above the Gran Sasso laboratory, 1990-2000)

Haverah Park (Leeds University, operational until 1993)

GRAND [Gamma Ray Astrophysics at Notre Dame] (an array of tracking detectors) GRAPES, India

HEGRA (operational 1988-2002)

ICETOP (South Pole, over ICECUBE)

KASCADE [KArlsruhe Shower Core and Array DEtector]. KASCADE-GRANDE.

MILAGRO (Water Cherenkov experiment near Los Alamos).

Mt. Norikura Observatory in Japan

Pierre Auger Observatory.

SPASE 2 [South Pole Air Shower Array]

SUGAR [Sydney University Giant Air shower Recorder] (operational from 1968 to 1979)

Telescope Array

Tian-Shan Mountain Cosmic Ray Station

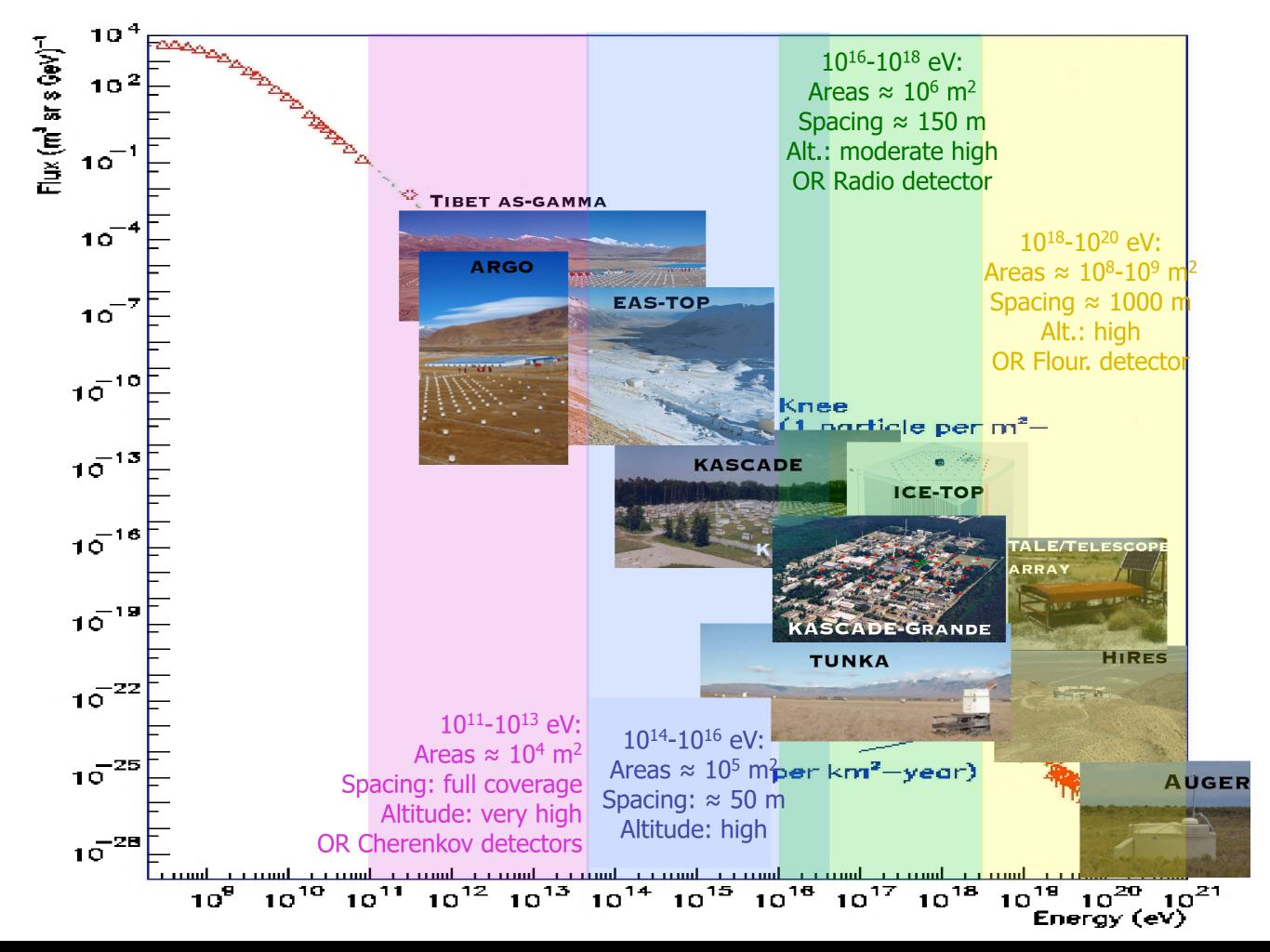
Tibet AS-gamma experiment: scintillation counter array

Yakutsk (Russia)

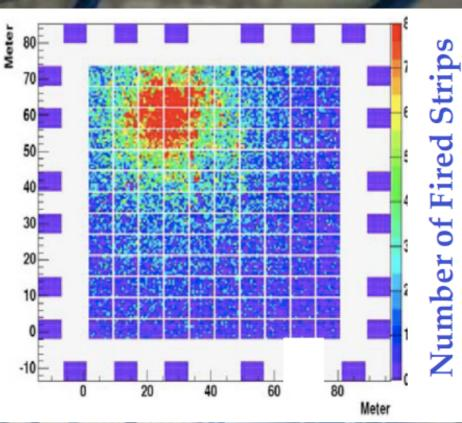
RECENT AND CURRENT "LIGHT" EAS DETECTORS

AIROBICC (non-imaging counters in the <u>HEGRA</u> array) <u>BLANCA</u> [Broad LAteral Non-imaging C(h)erenkov Array] (at CASA)) <u>TUNKA</u> (array of non-imaging counters near Lake Baikal)

ASHRA [All-sky Survey High Resolution Air-shower detector] PIERRE AUGER OBSERVATORY EUSO [Extreme Universe Space Observatory] (proposed for ISS). HiRes The High Resolution Fly's Eye Cosmic Ray Detector Telescope Array [TA]



TO MEASURE COSMIC RAYS AT 1011-1013 EV: ARGO



4300 m a.s.l (Tibet) Full coverage" detection surface RPCs (small space-time "pixels") Area ≈ 10⁴ m² In operation Energy range: 10¹¹-10¹³ eV Main physics aims: γ-ray astronomy, cosmic ray studies overlapping direct measurements

Resistive Plate Chambers carpet

TO MEASURE COSMIC RAYS AT ≈ 10¹³-10¹⁵ EV: TIBET AS-GAMMA

4300 m a.s.l (Tibet) 697 scintillators @ 7.5 m 36 scintillators @ 15 m Area ≈ 4x10⁴ m² In operation Energy range: 10¹²-10¹⁵ eV Main physics aims: γ-ray astronomy, cosmic ray studies overlapping direct measurements



TO MEASURE COSMIC RAYS AT ≈ 10¹⁴-10¹⁶ EV: EAS-TOP

2000 m a.s.l (Gran Sasso, Italy) MULTI-COMPONENT ARRAY: 35 scintillator modules 80 m spacing Central muon/hadron calorimeter 8 Cherenkov telescopes 3 Radio antennas In operation in the 90s Area 10⁵ m² Energy range: 10¹⁴-10¹⁶ eV

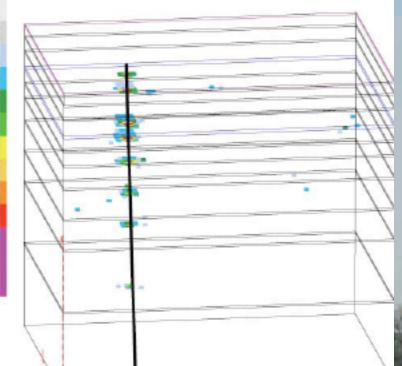


Calorimeter at the center: muon tracking, hadron measurement

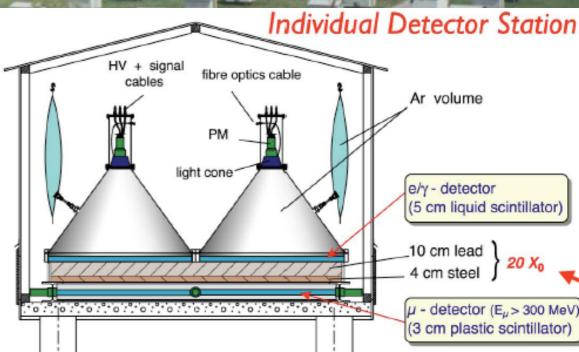
Main physics aims: γ-ray astronomy, cosmic ray spectrum and composition at the "knee", cosmic ray anisotropies

TO MEASURE COSMIC RAYS AT ≈ 10¹⁴-10¹⁶ EV: KASCADE

Sea level (Karlsrhue, Germany) MULTI-COMPONENT ARRAY: 252 scintillator modules (electrons/muons) Central calorimeter In operation in the 90s 15 m spacing, area 4x10⁴ m² Energy range: 5x10¹⁴-5x10¹⁶ eV



Single hadron in the calorimeter



²⁴Selectron & muon identification

Area ~ 0.04 km², 252 surface detectors

TO MEASURE COSMIC RAYS AT ≈ 10¹⁶-10¹⁸ EV: KASCADE-Grande

Sea level (FZK, Germany) 37 (+252) scintillator modules 130 (15) m spacing \approx 1000 m² muon counting Hadron calorimeter In operation Area 0.5 km² Energy range: 10¹⁶-10¹⁸ eV

30 Radio antennas (Lopes array)

LOPES @ KASCADE-Grande

Main physics aims:, cosmic ray spectrum and composition at the '2nd knee", cosmic ray anisotropies

Grande

(ASCADE

TO MEASURE COSMIC RAYS AT ≈ 10¹⁴-10¹⁷ EV: ICETOP



Freezing PMT domes

Installation of a detector

South Pole (on top of IceCube) 80 stations: 160 ice Cherenkov detectors In operation 125 m spacing, area ≈ 10⁶ m² Energy range: 10¹⁴-10¹⁷ eV

Credit Desy Zeuthen

TO MEASURE COSMIC RAYS AT ≈ 10¹⁵-10¹⁸ EV: TUNKA

Tunka Valley (Russia), 700 m a.s.l. 133 open-air Cherenkov detectors; 19 clusters of 7 detectors each In operation Area 1 km²; Energy range: 10¹⁵-5x10¹⁸ eV



TO MEASURE COSMIC RAYS AT > 10^{18} : FLY'S EYE

16 pixels PMT camera

Early 80s-1995 USA, Utah, 100 m a.s.l. 2 fluorescence telescopes (67 mirrors & 880 PMTs + 36 mirrors & 464 PMTs) Spacing ≈ 3.4 km

TO MEASURE COSMIC RAYS AT > 10^{18} : Hires



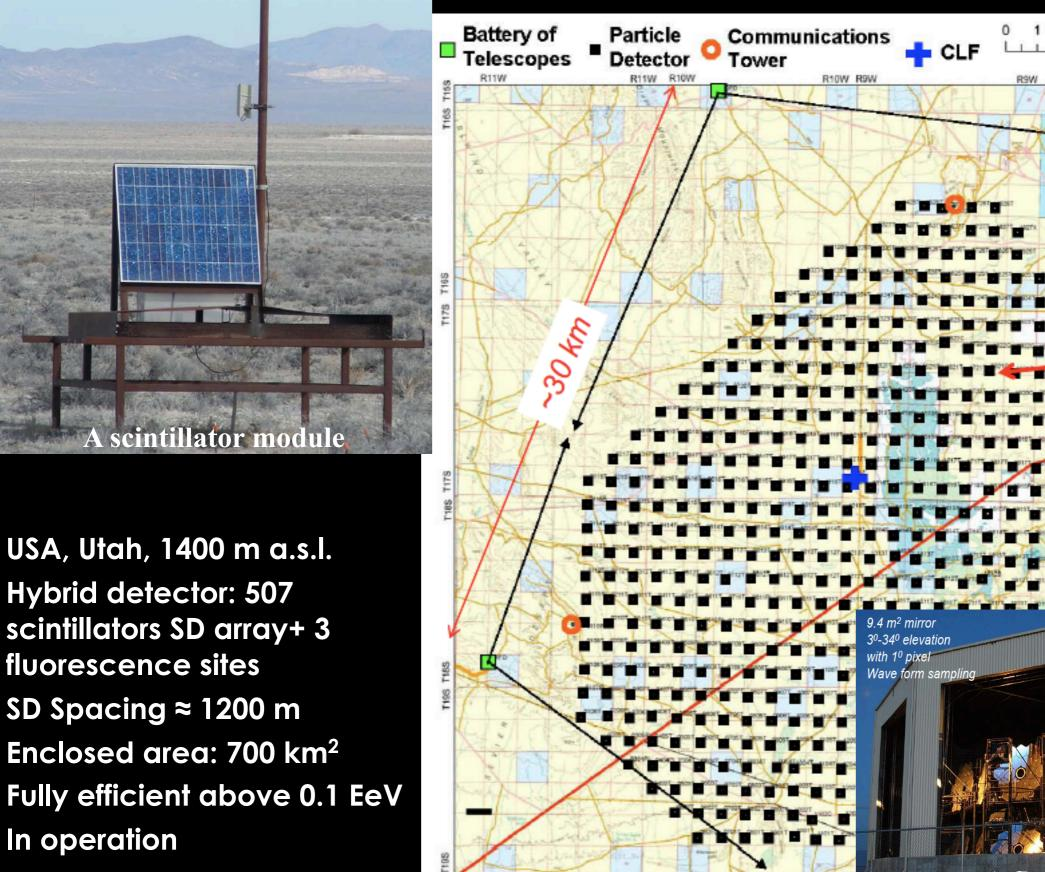


- 2 fluorescence telescopes (HiRES 1 & 2)
- Larger spacing wrt Fly's Eye \approx 12.6 km
- HiRes 1: 21 mirrors (alt. 3-17 deg): higher statistics, higher energy threshold
- HiRes 2: 42 mirrors (alt. 3-31 deg). Lower energy threshold
- High precision stereo measurements





TO MEASURE COSMIC RAYS AT > 10¹⁸: TELESCOPE ARRAY

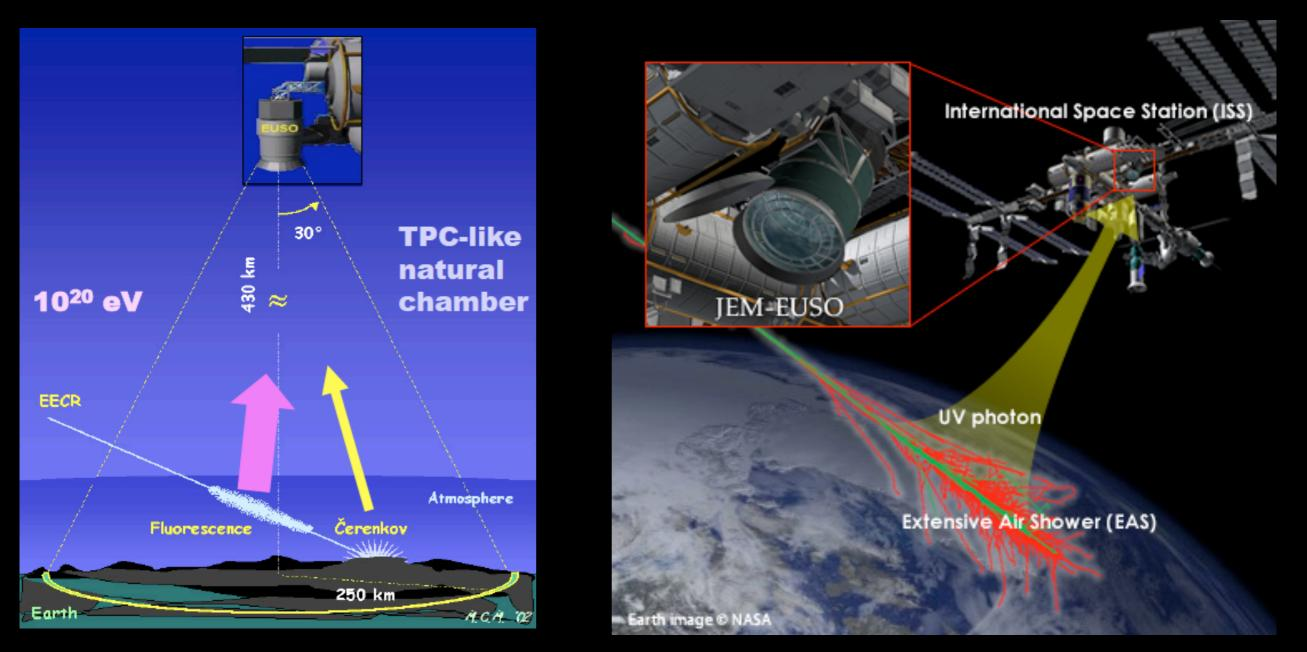


R11W R10

A fluorescence site

4 Miles

TO MEASURE COSMIC RAYS AT > 10^{20} : JEM-EUSO



In space: to be installed on ISS (altitude ≈ 400 km) Fluorescence detector 6000 PMTs for a 2.25 m focal surface Fresnel lenses Aperture: 10⁵-10⁶ km2 sr; Energy range: >10²⁰ eV

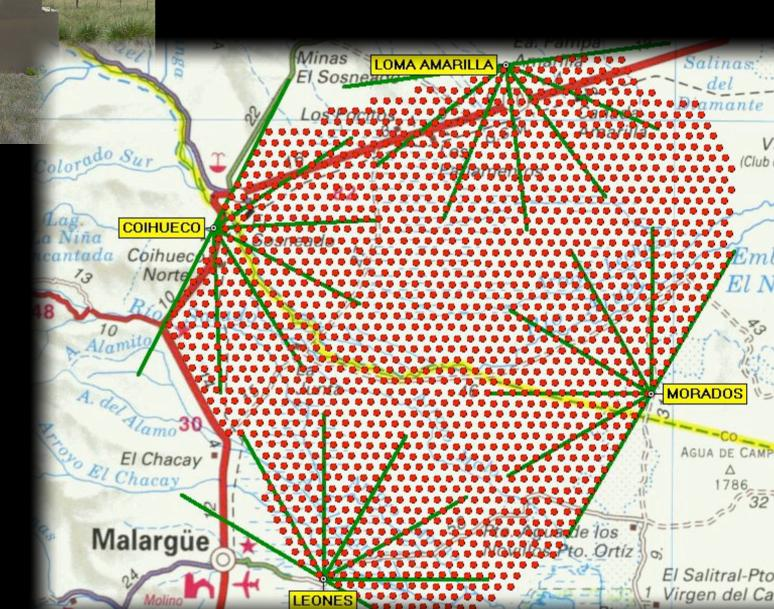
TO MEASURE COSMIC RAYS AT > 10^{18} : AUGER

Argentina, Malargue, 1500 m a.s.l. "Hybrid" detector: 1600 water Cherenkov SD + 4x6 fluorescence detectors High precision hybrid measurement SD spacing ≈ 1500 m

Enclosed area: 3000 km2

Fully efficient above 1 EeV

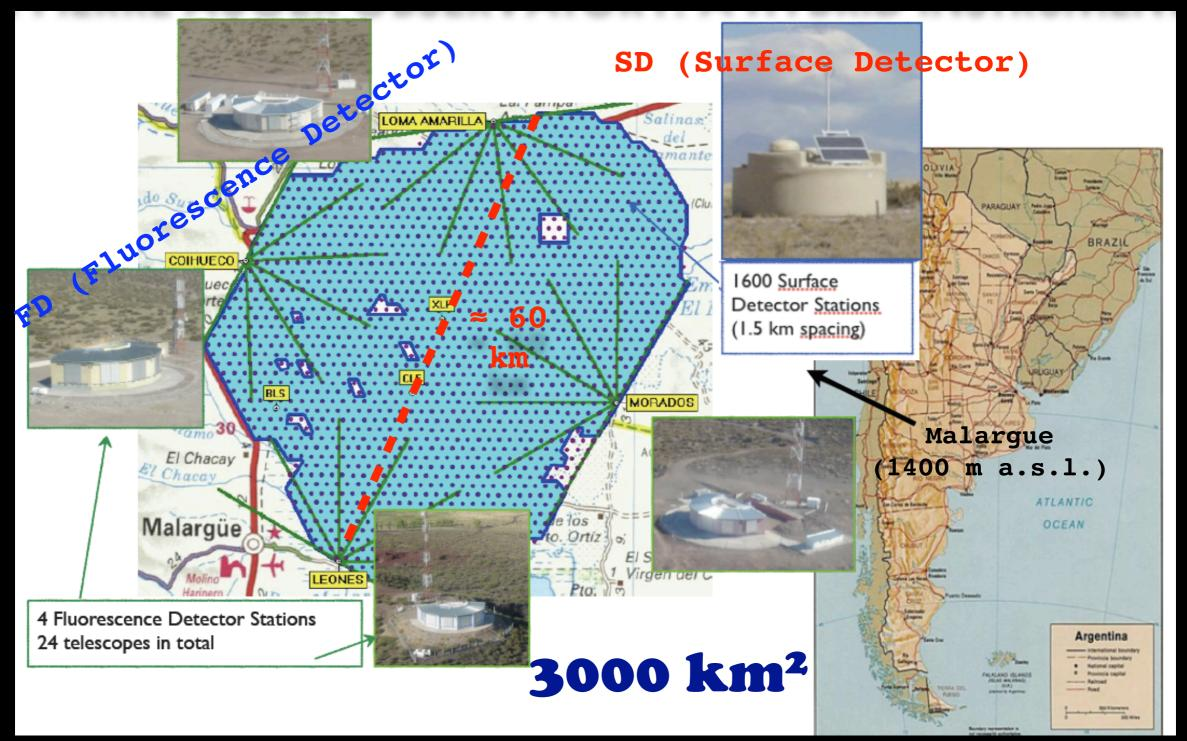
In operation



The delicacy of the observations The subtlety of the analysis From EAS observables to cosmic ray parameters: An exemplary case: Auger

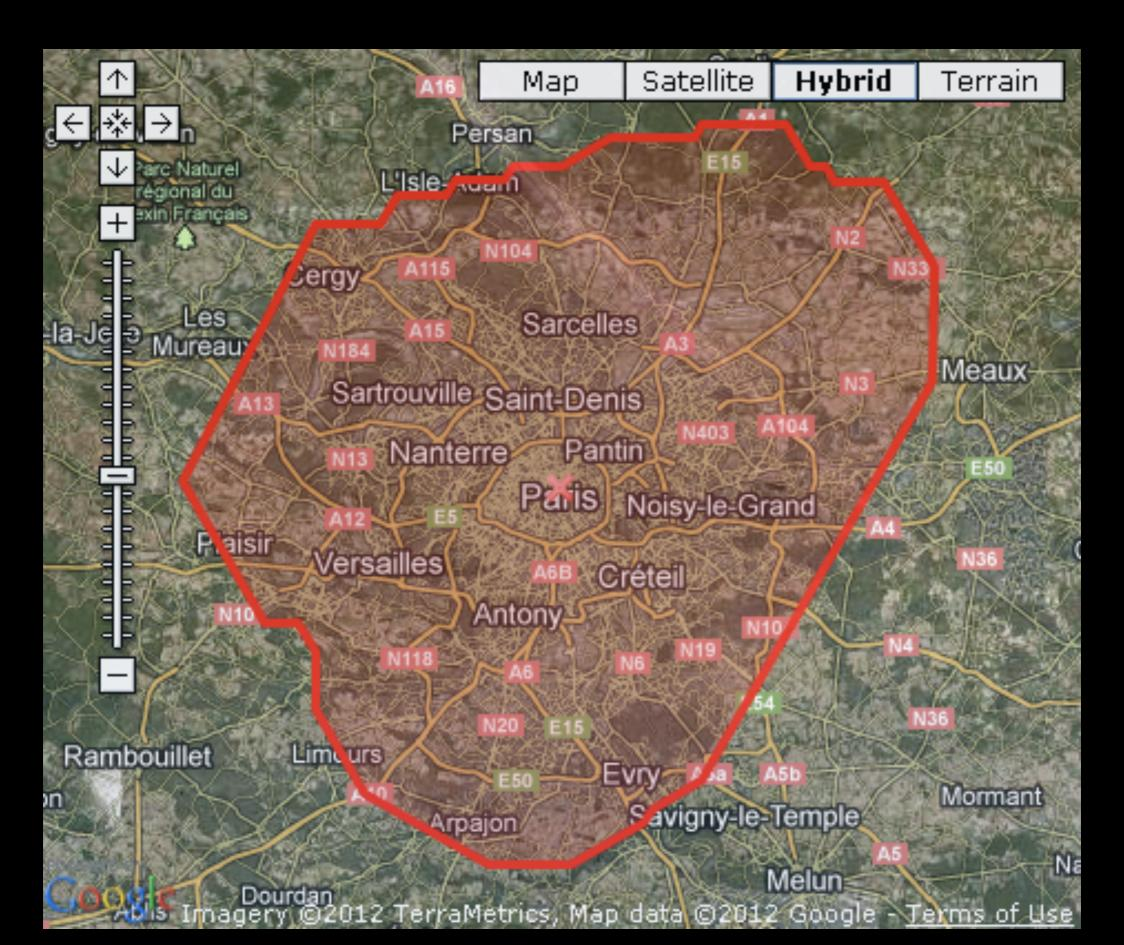
All the first of the base of the standing the

THE PIERRE AUGER OBSERVATORY: A HYBRID INSTRUMENT




- "Hybrid" detector: 1600 water Cherenkov (SD) + 4x6 fluorescence detectors (FD)
- SD fully efficient above 3 EeV (100% d.c), FD&&SD above 1 EeV (but \approx 13% d.c.)
- In operation from 2004 (completed in 2008)
- Full Auger: $\approx 1500 \ (100) \ (2)$ events/month above 3x 10¹⁸ $(10^{19}) \ (5x \ 10^{19})$ eV

THE SIZE OF THE PIERRE AUGER OBSERVATORY :-)



THE SURFACE DETECTOR ARRAY

Surface Detector (SD): 1600 water Cherenkov tanks, 100% duty cycle



THE FLUORESCENCE DETECTOR

IN STREET

Fluorescence Detector (FD): 4 x 6 telescopes 10% duty cycle


> Schmidt telescope 13 m² mirror

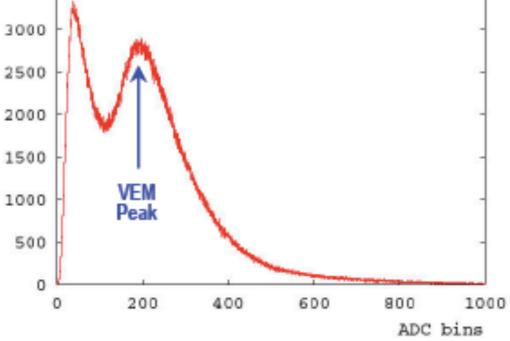
440 PMTs camera

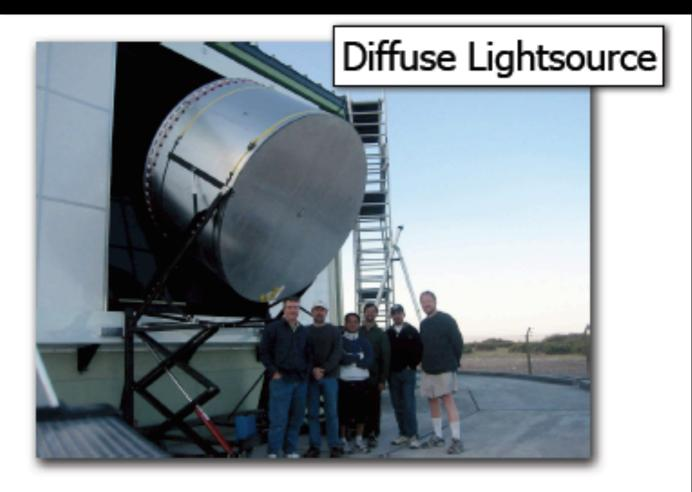
THE CALIBRATION

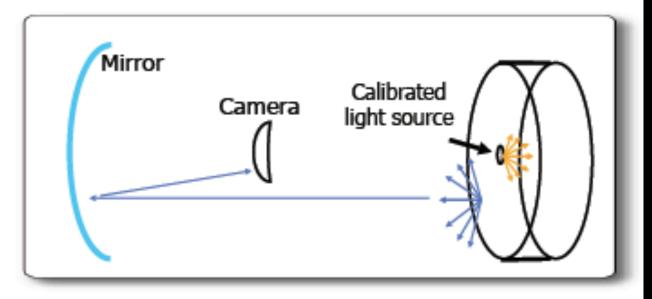
Surface detector

Fluorescence detector

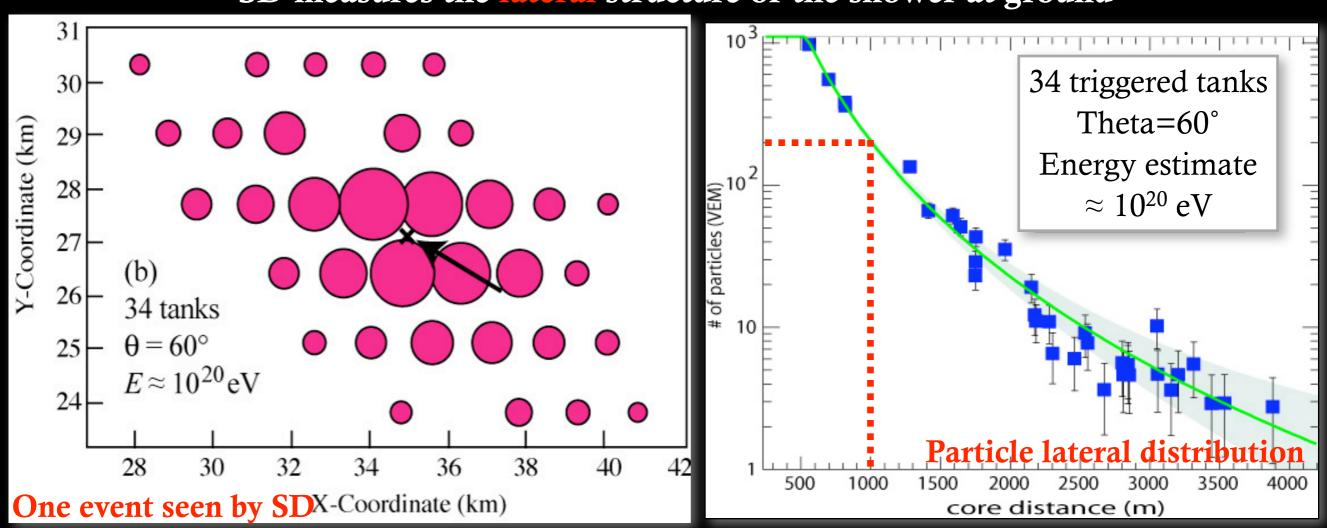








HOW DOES AN EVENT LOOK LIKE IN THE SURFACE DETECTOR?

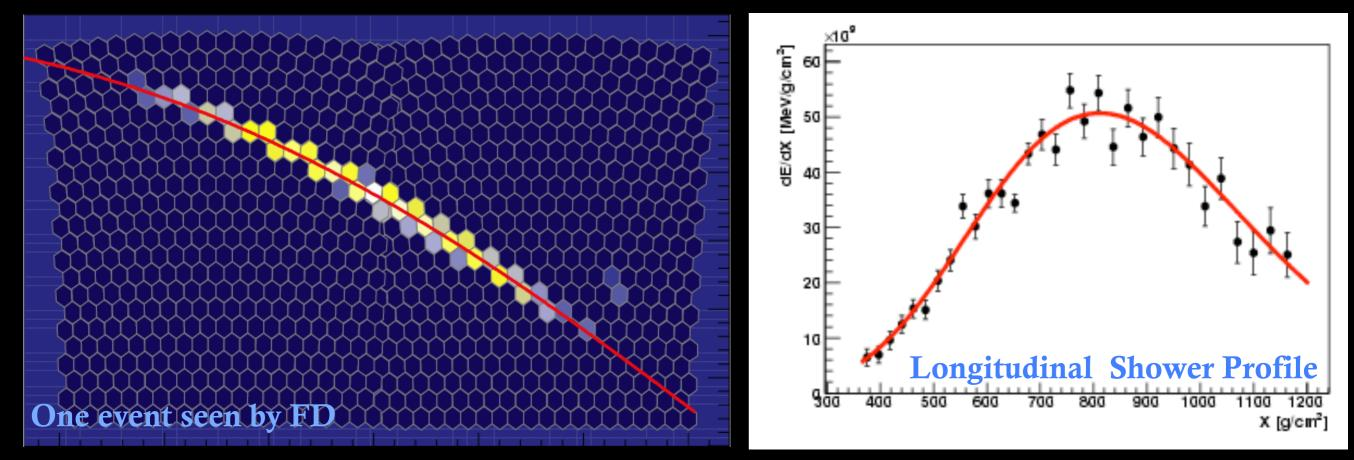


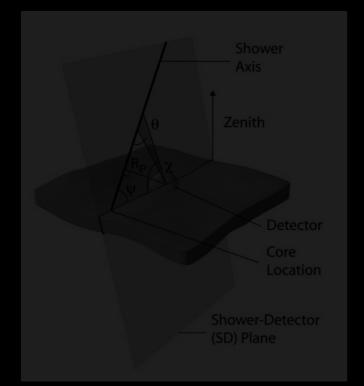
SD measures the lateral structure of the shower at ground

- Reconstruct geometry (arrival direction & impact point)
- Fit particle lateral distribution (LDF)
- S(1000) [signal at 1000 m] is the Auger energy estimator
 ("ideal" distance depends on detectors spacing)

HOW DOES AN EVENT LOOK LIKE IN THE FLUORESCENCE DETECTOR?

FD records the longitudinal profile of the shower during its development in atmosphere





- * Reconstruct geometry (shower detector plane, SDP, and shower axis in SDP)
- Fit longitudinal shower profile
- $E \propto$ area under the curve
- Calorimetric measurement

WHAT DO WE AIM AT MEASURING?

The same as in direct measurements:

AIMS:

Particle identification

Energy

Arrival direction

N.B.

DIRECT MEASUREMENT: To identify the primary particle we need in general two different measurements that depend in different ways on mass, charge, velocity INDIRECT MEASUREMENT: To infer more precise information on the primary particle we need in general measurements of as many as possible components of the produced shower (HYBRID DETECTOR :-)

ARRIVAL DIRECTION

Most straightforward measurements by EAS arrays The shower axis preserves the direction of the incoming particle

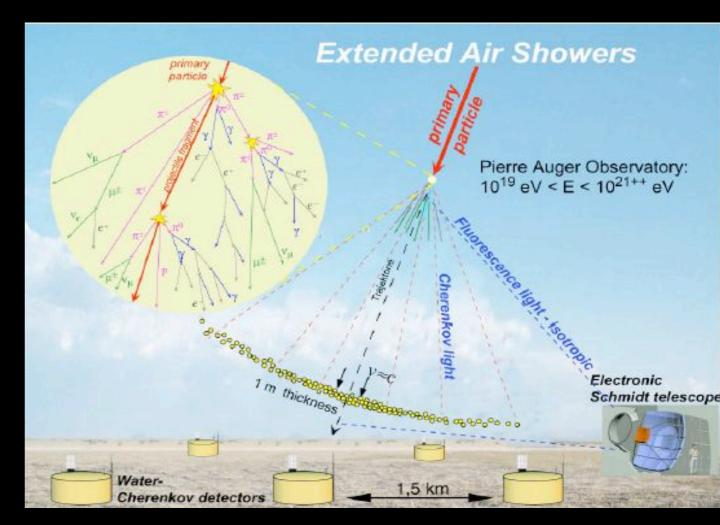
Time of flight technique:

Time differences among the arrival times of shower particles in the different detectors give the arrival direction

Angular accuracy

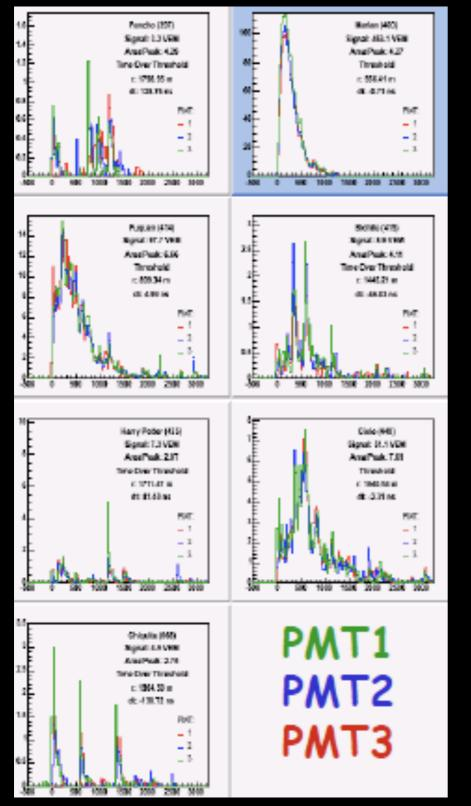
Less than degree for particle arrays

Fraction of degree for "light" arrays



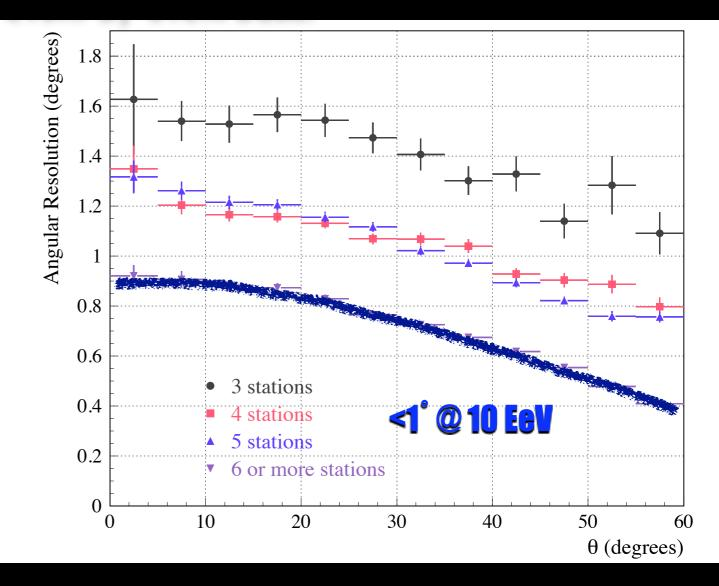
ARRIVAL DIRECTION FROM THE SURFACE DETECTOR

CR arrival direction: from relative arrival times of signals at ground detectors



Arrival direction: estimated by a fit of the shower front (moving at light speed)

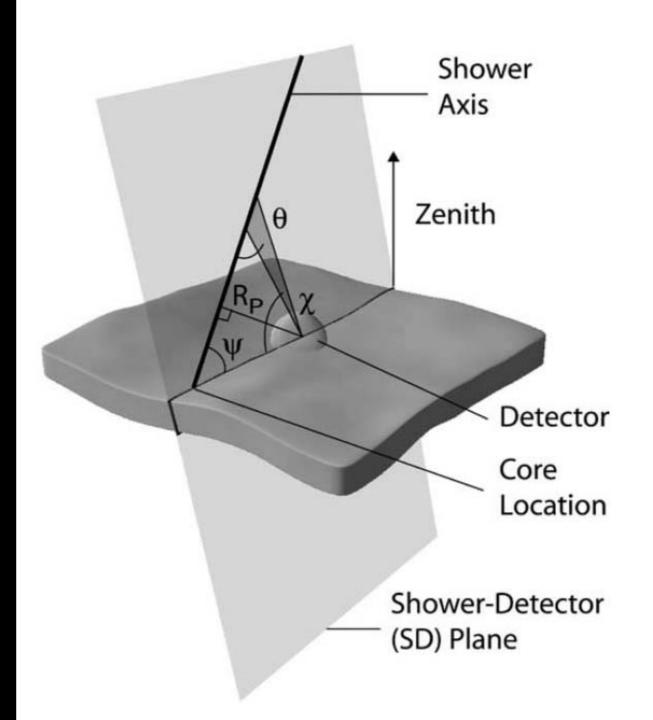
Angular resolution: estimated from the fit on an event-by-event basis.



 $E > 10^{18} \text{ eV} (> 10^{19} \text{ eV}): \ge 3 \text{ (6) tanks: } < 2^{\circ} (1^{\circ})$

FADC traces in an event

ARRIVAL DIRECTION FROM THE FLUORESCENCE DETECTOR

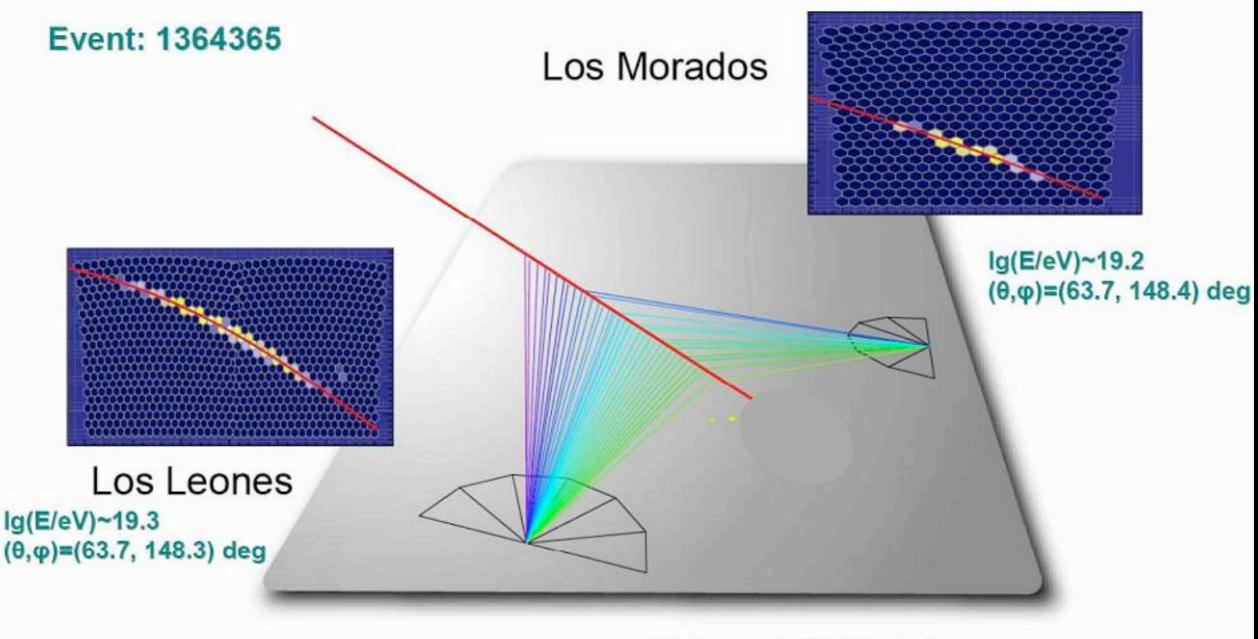


The arrival direction is obtained in two steps:

1. The observing directions of the triggered pixels and the detector itself define a plane that is called Shower Detector Plane (SDP).

2. The SDP contains the EAS axis. The orientation of the shower axis within the SDP is obtained using the trigger times from the PMTs.

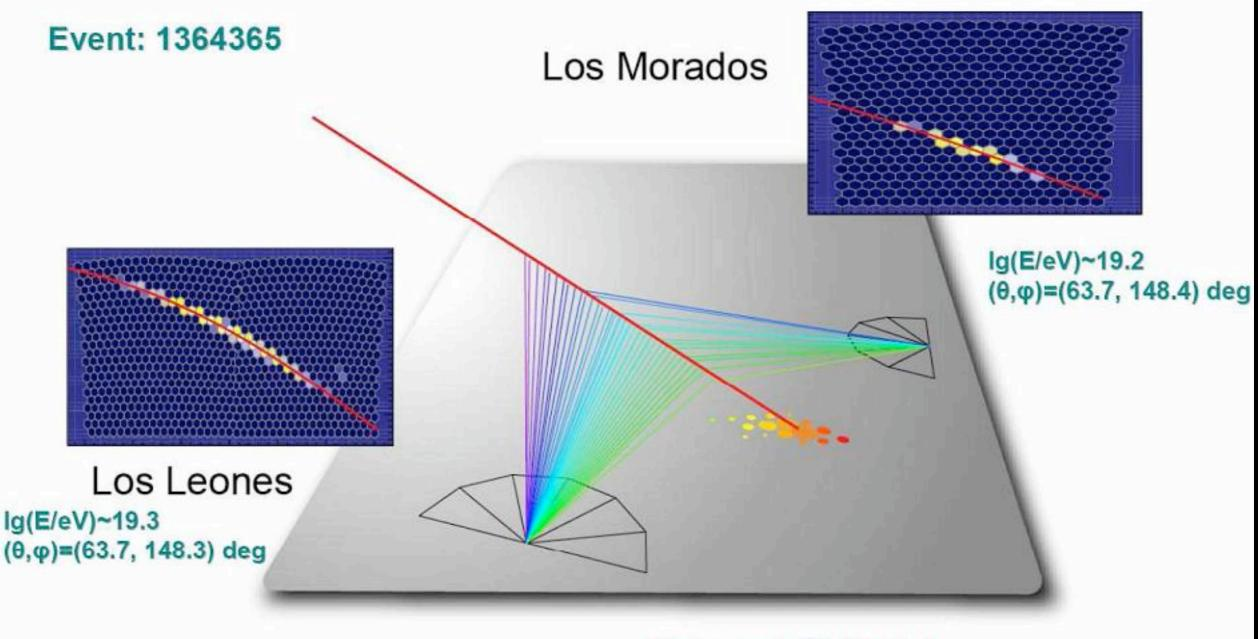
ARRIVAL DIRECTION FROM THE FLUORESCENCE DETECTOR



SD array: Ig(E/eV)~19.1 (θ,φ)=(63.3, 148.9) deg

When an EAS is observed by two or more FDs, the arrival direction is defined by the intersection of the SDPs. Higher precision, check of the geometry

ARRIVAL DIRECTION FROM THE HYBRID DETECTOR



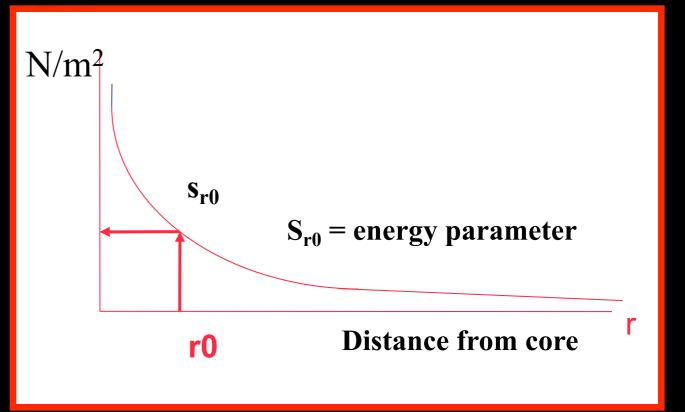
SD array: Ig(E/eV)~19.1 (θ,φ)=(63.3, 148.9) deg

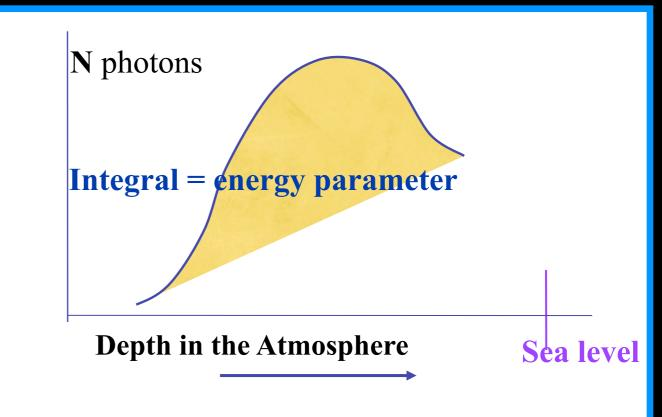
When an EAS is observed by SD and FD simultaneously (hybrid event), the geometry of the shower is fixed by SD (core position). The angular resolution becomes ≈ 0.5 deg

ENERGY

Different energy estimators:

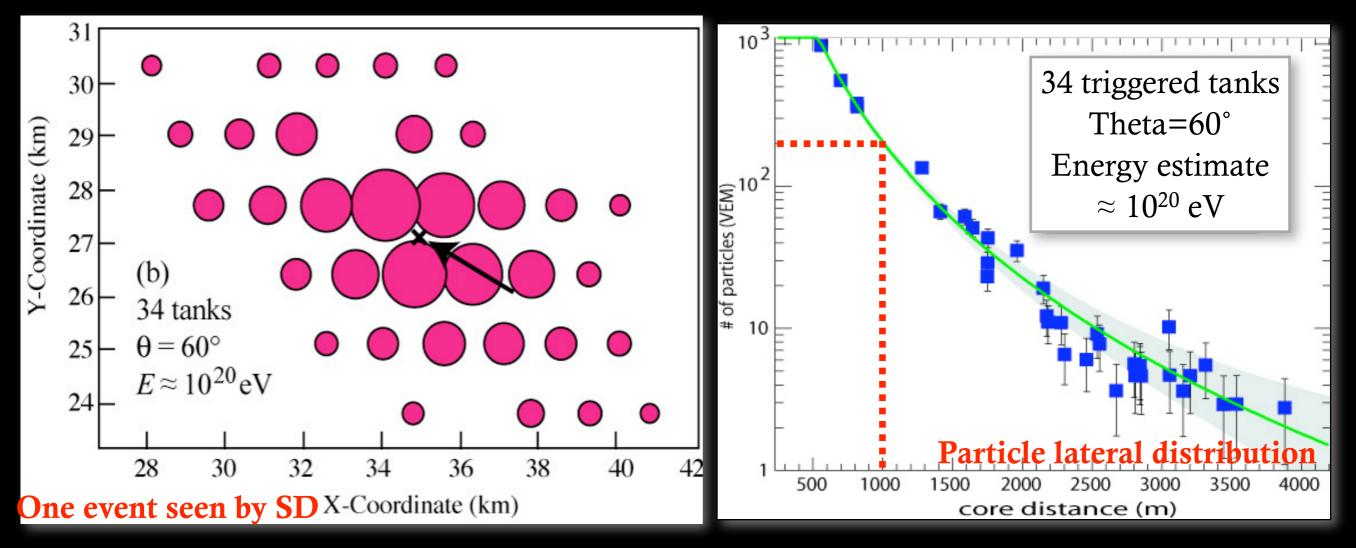
- Number of electrons Ne: at shower maximum Ne is proportional to primary energy (need of MC)
- Lateral distribution of particles: there is a distance, r_0 , at which density fluctuations are minimal with respect to primary energy/mass: S (r_0) is the energy estimator (need of MC)
- Number of muons Nµ : less absorbed,
 "flatter" longitudinal development, less fluctuations. Less numerous than electrons, but ≈ independent of mass (need MC)
- Cherenkov and fluorescence photons: direct measurement of shower energy deposited in atmosphere (total number of Cherenkov photons; longitudinal shower profile). Model independent





ENERGY DETERMINATION AT AUGER: I

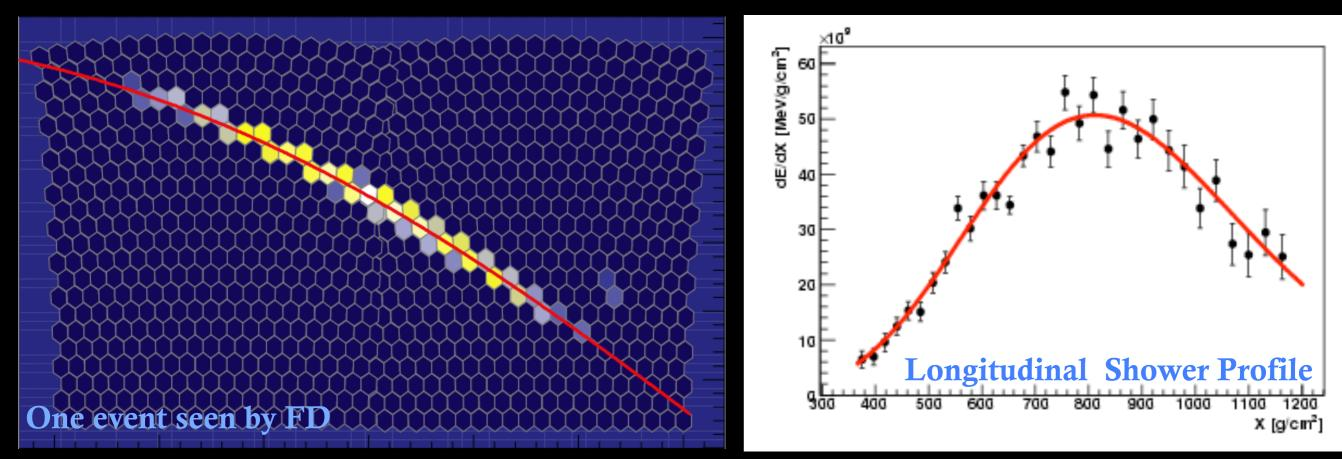
Surface detector



- Reconstruct geometry (arrival direction & impact point)
- Fit particle lateral distribution (LDF)
- S(1000) [signal at 1000 m] is the Auger energy estimator
 ("ideal" distance depends on detectors spacing)

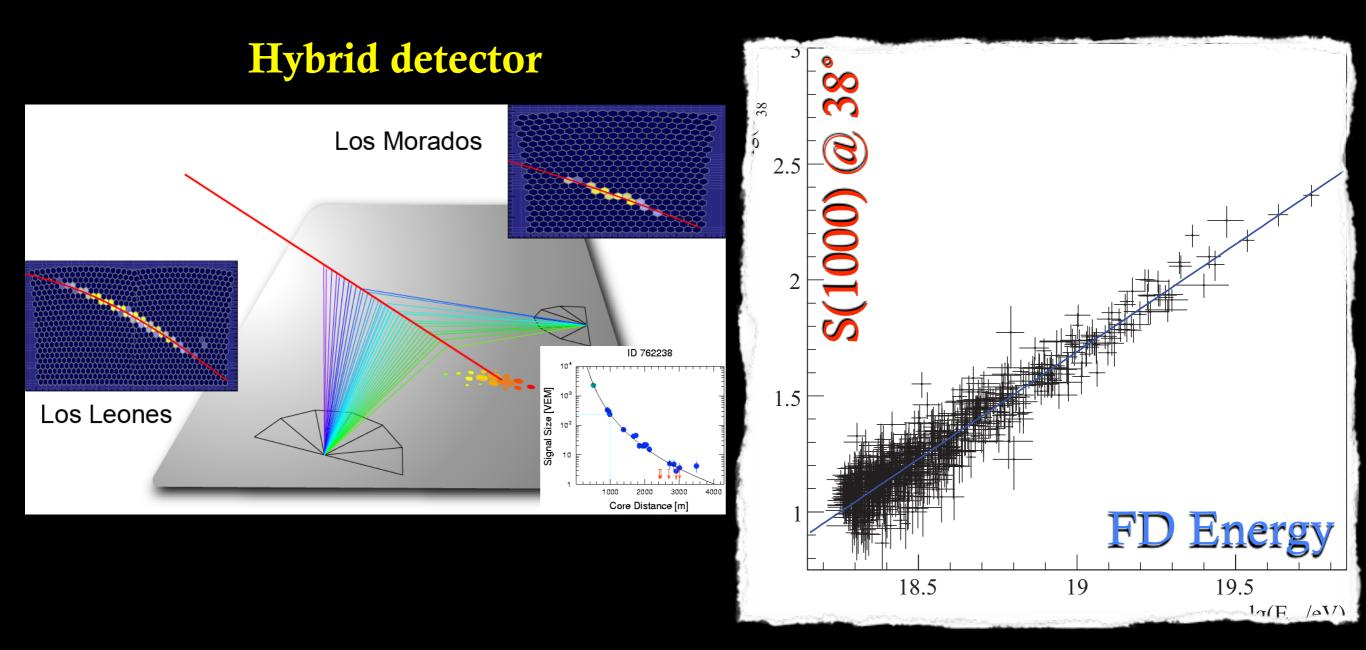
ENERGY DETERMINATION AT AUGER: II

Fluorescence detector



- Reconstruct geometry (shower detector plane, SDP, and shower axis in SDP)
- Fit longitudinal shower profile
- + $\mathbf{E} \propto \mathbf{area}$ under the curve
- Calorimetric measurement

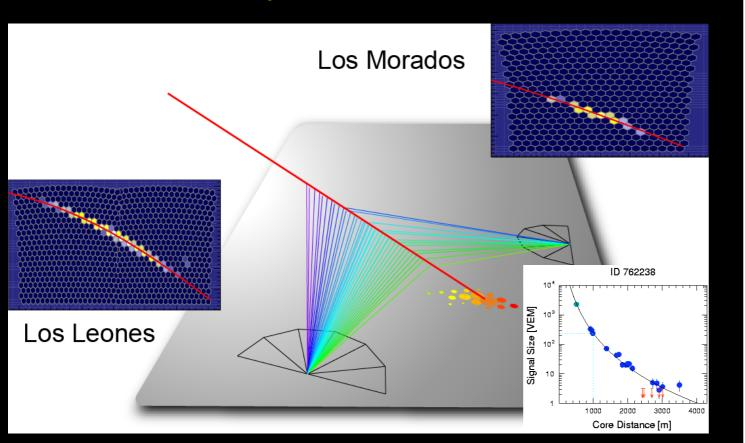
ENERGY DETERMINATION AT AUGER: III



Hybrid Events are used to calibrate the SD energy estimator, S(1000) [converted to the median zenith angle, S38] with the FD calorimetric energy

ENERGY DETERMINATION AT AUGER: III

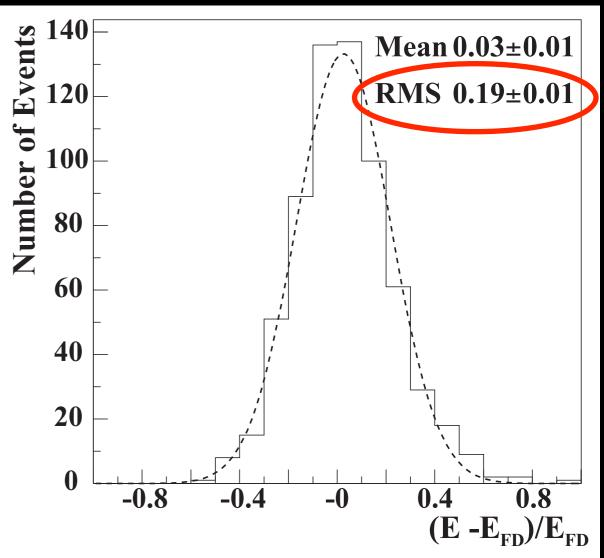
Hybrid detector



Absolute energy scale from FD

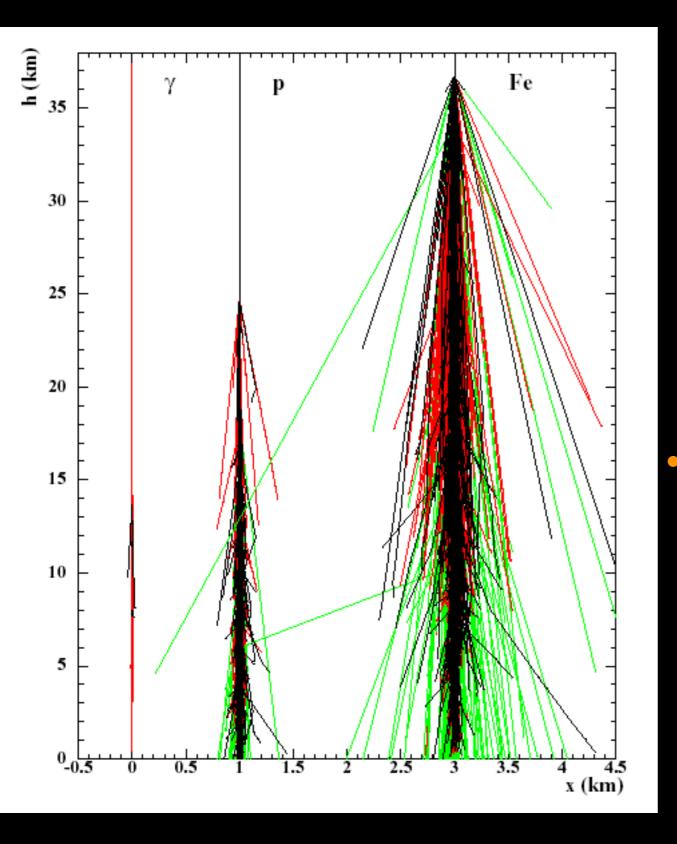
| Source | Systematic uncertainty |
|--------------------|------------------------|
| Fluorescence yield | 14% |
| P,T and humidity | 7% |
| effects on yield | |
| Calibration | 9.5% |
| Atmosphere | 4% |
| Reconstruction | 10% |
| Invisible energy | 4% |
| TOTAL | 22% |

Largest systematics from fluorescence yield



Energy resolution: statistical ≈ 19% systematical ≈ 22%

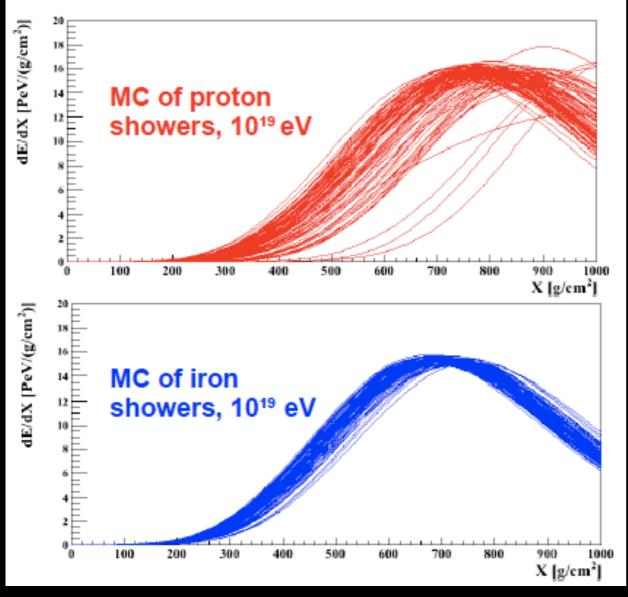
MASS COMPOSITION



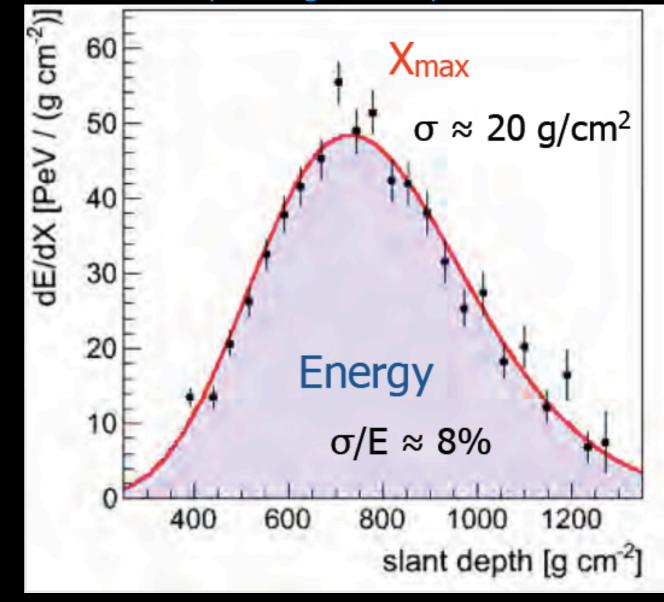
- Observables sensitive to composition:
- Relative number of electrons and muons (primary nucleus produces more muons than a primary proton)
- Depth of shower maximum (at fixed energy, a nucleus-shower develops faster than a proton-shower)
- Shower front curvature (the higher the first interaction, the flatter the front)
- Subtlety of the analysis:
 - Great complexity: requires the use of shower simulations
 - Uncertainties in the simulations:
 - Sensitivity to nuclear models (interaction CR-air nucleus)
 - Energy domain not always covered by accelerators

MASS COMPOSITION WITH THE FLUORESCENCE DETECTOR





EAS development observed by FD: Xmax accuracy \approx 20 g/cm2 (by "stereo" events)



First interaction of heavy primaries is shallower and fluctuates less. RMS(Xmax) mass sensitive too

N.B.: the "correspondence" XMAX-mass depends on extrapolations of hadronic models at UHE!

MASS COMPOSITION WITH THE SURFACE DETECTOR

PHOTONS: from EAS structure

SHOWER FRONT CURVATURE SIGNAL RISE TIME \rightarrow smaller radius of → larger time spread curvature of the and longer signal risetime shower front at 1 km Radius of Curvature [km] Photon Photon Deta Data MC γ ື ເຊິ່⁵⁰⁰ 20 400

2

sec(0)

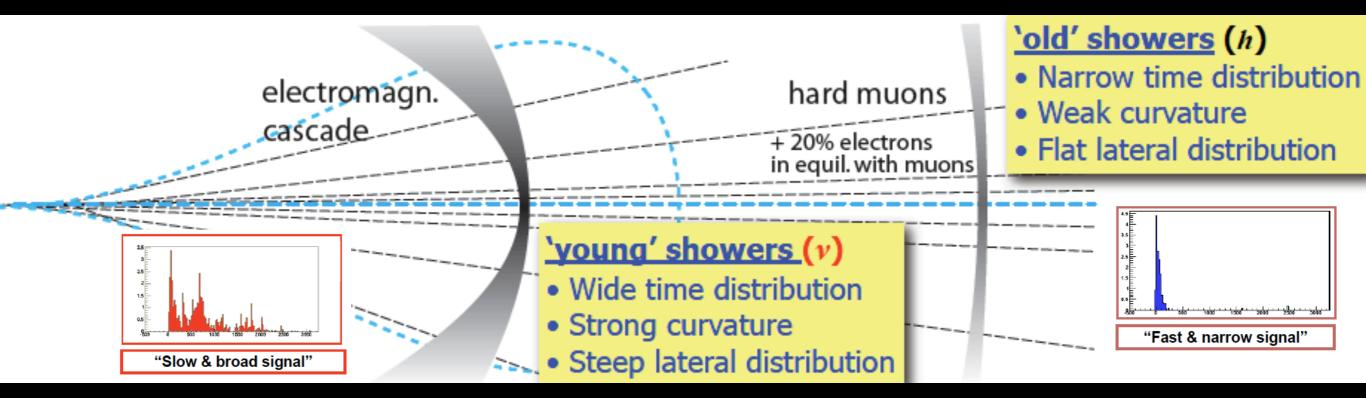
100

2

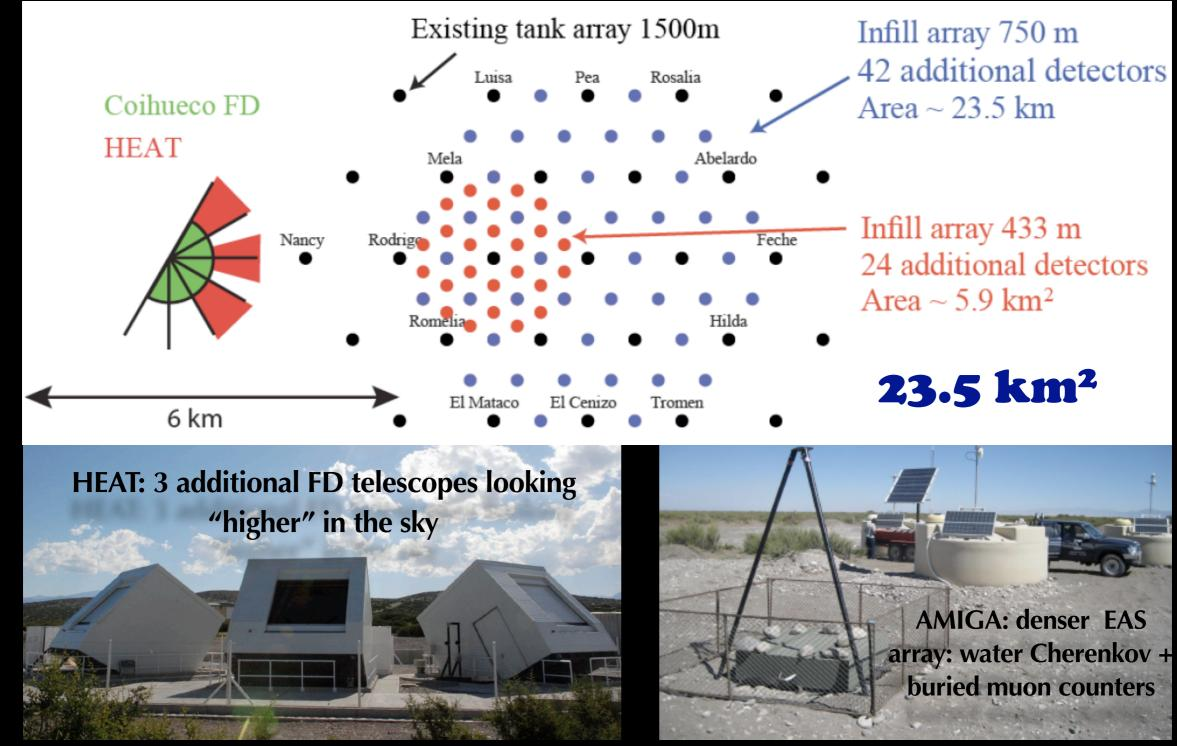
sec(6)

MASS COMPOSITION WITH THE SURFACE DETECTOR

NEUTRINOS: from the "age" of horizontal showers

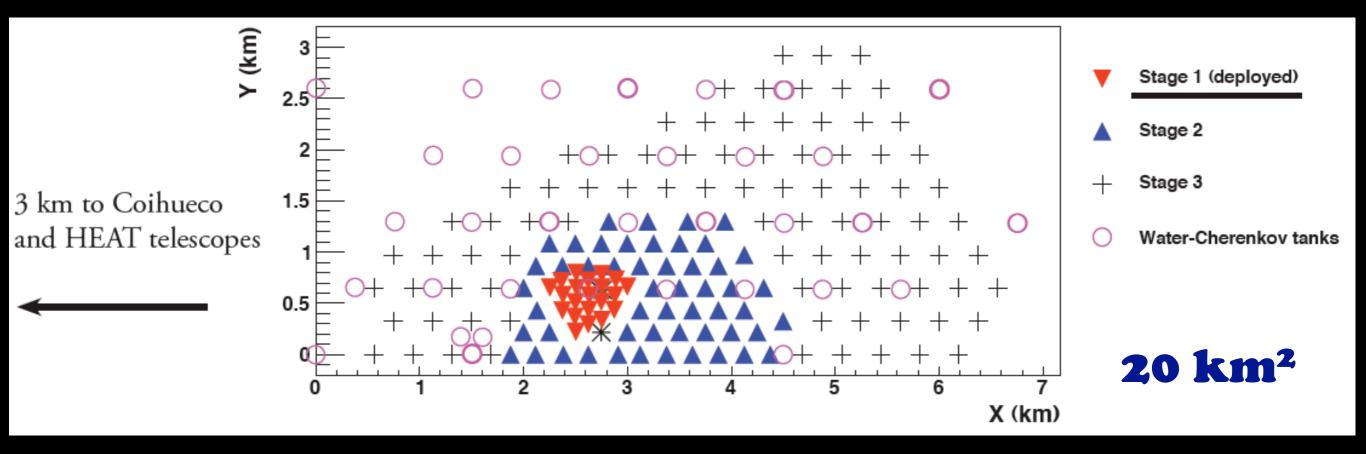



AUGER EXTENSION TO LOWER ENERGIES: AMIGA and HEAT



- "Hybrid" detector: **61 (+24)** water Cherenkov (Infill) + **3** fluorescence detectors (Heat)
- Infill fully efficient above **0.3 EeV** (**100% d.c**), Heat&&Infill above **0.1 EeV** (but \approx **13%** d.c.)
- Infill stations and HEAT in operation. Muon counters under construction.
- Nominal Infill: \approx 700 (20) (4) events/month above 3x 10¹⁷ (10¹⁸) (3x 10¹⁸) eV

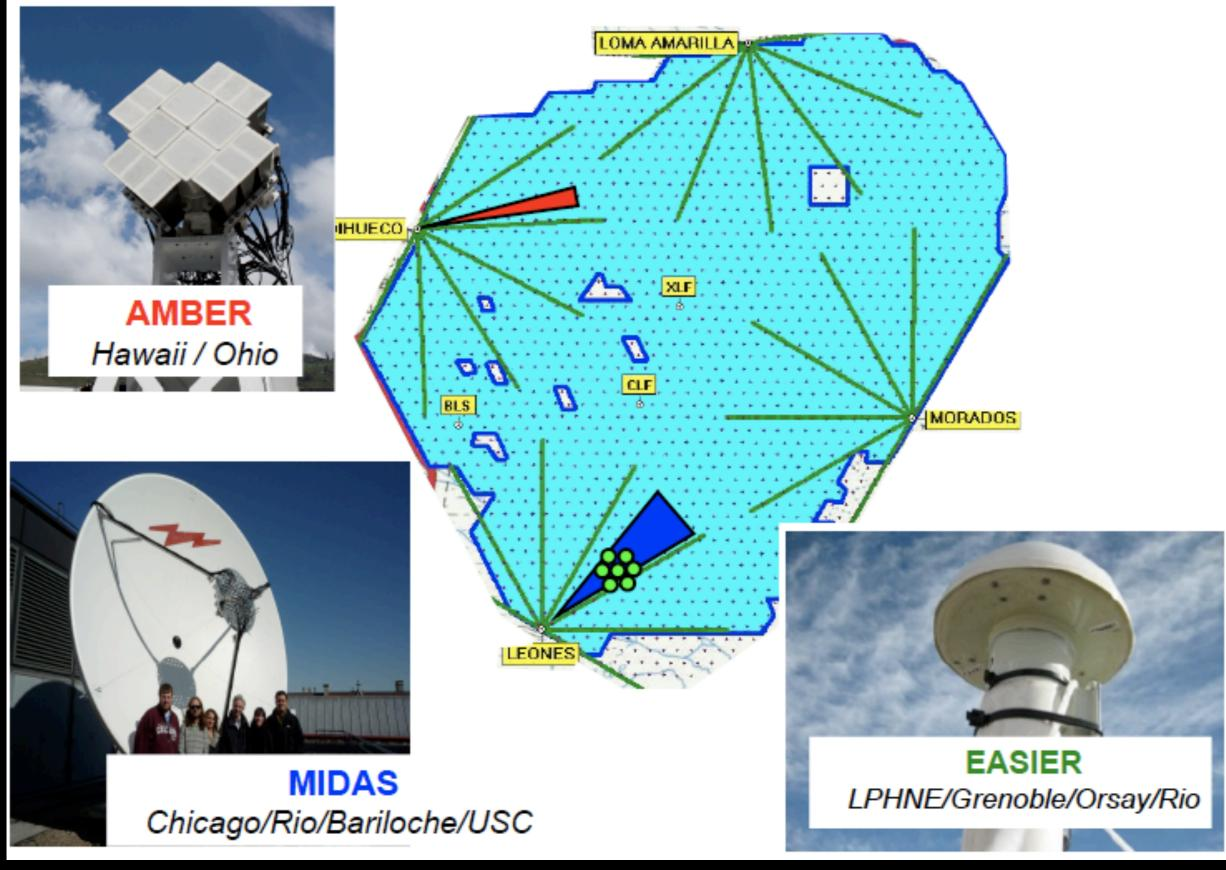
AUGER EXTENSION TO RADIO-TECHNIQUES: AERA





- Foreseen layout: 160 antennas over 20 km2 (spacing 250-350 m)
- Currently: 21 150 m spaced antennas (since Sept 2010)
- Aim: "FD-like" detector (EAS longitudinal development), but with > 90% d.c.
- Energy threshold: $\approx 10^{17} \text{ eV}$

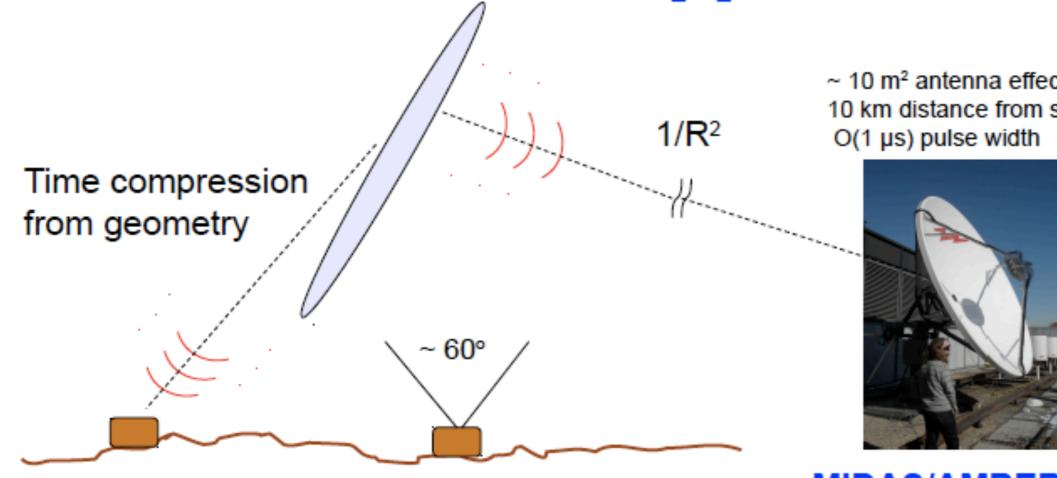
GHZ R&D AT THE PIERRE AUGER OBSERVATORY



Credit Pedro Facal

GHZ R&D AT THE PIERRE AUGER OBSERVATORY

Two different approaches



0.003 m² antenna effective area Large field-of-view 1 km distance from shower O(100 ns) pulse width

EASIER: install a wide aperture antenna at the Surface Detector stations ~ 10 m² antenna effective area 10 km distance from shower



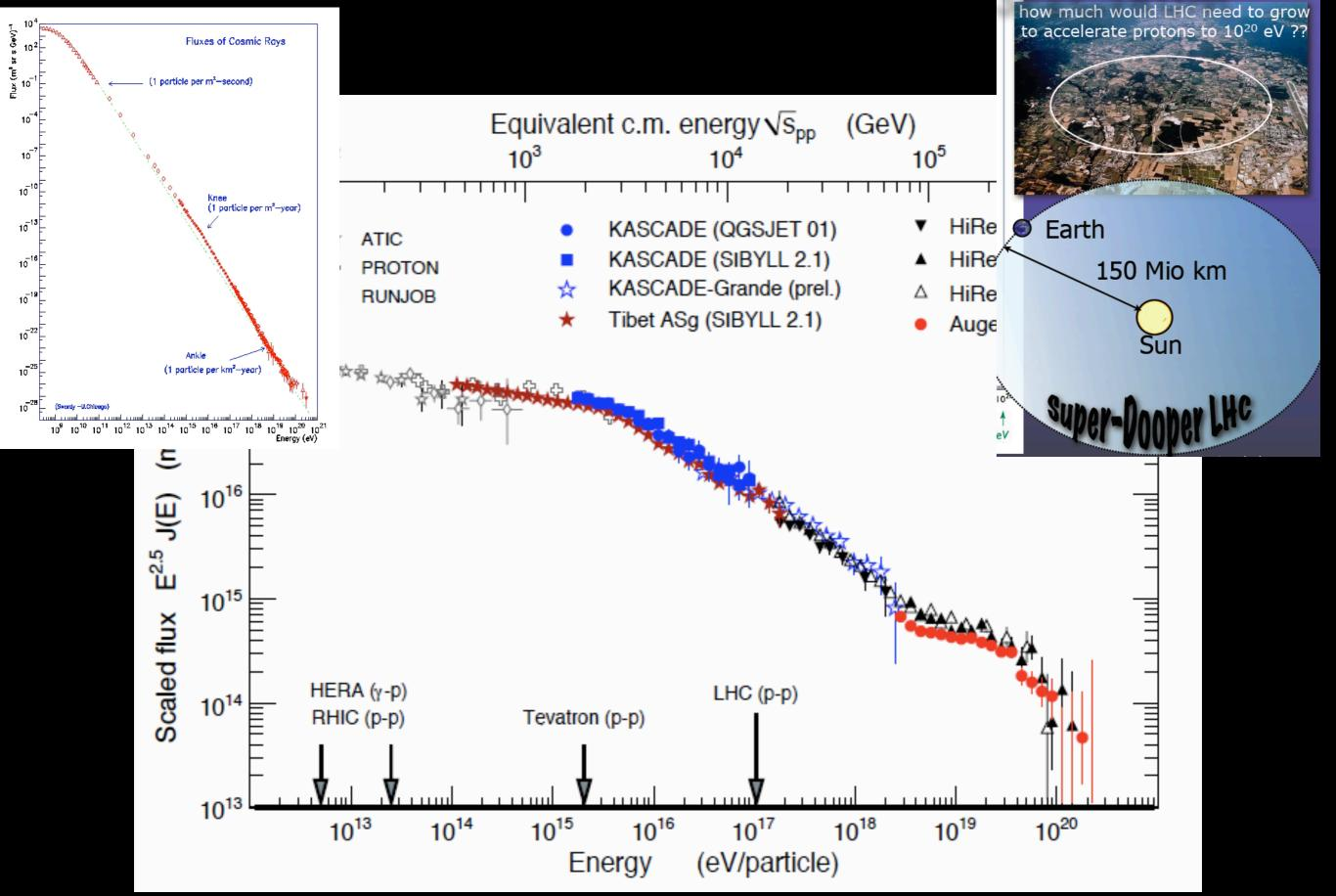
MIDAS/AMBER: use a parabolic dish reflector instrumented with an array of feeds, 'Radio fluorescence'.

Conclusions

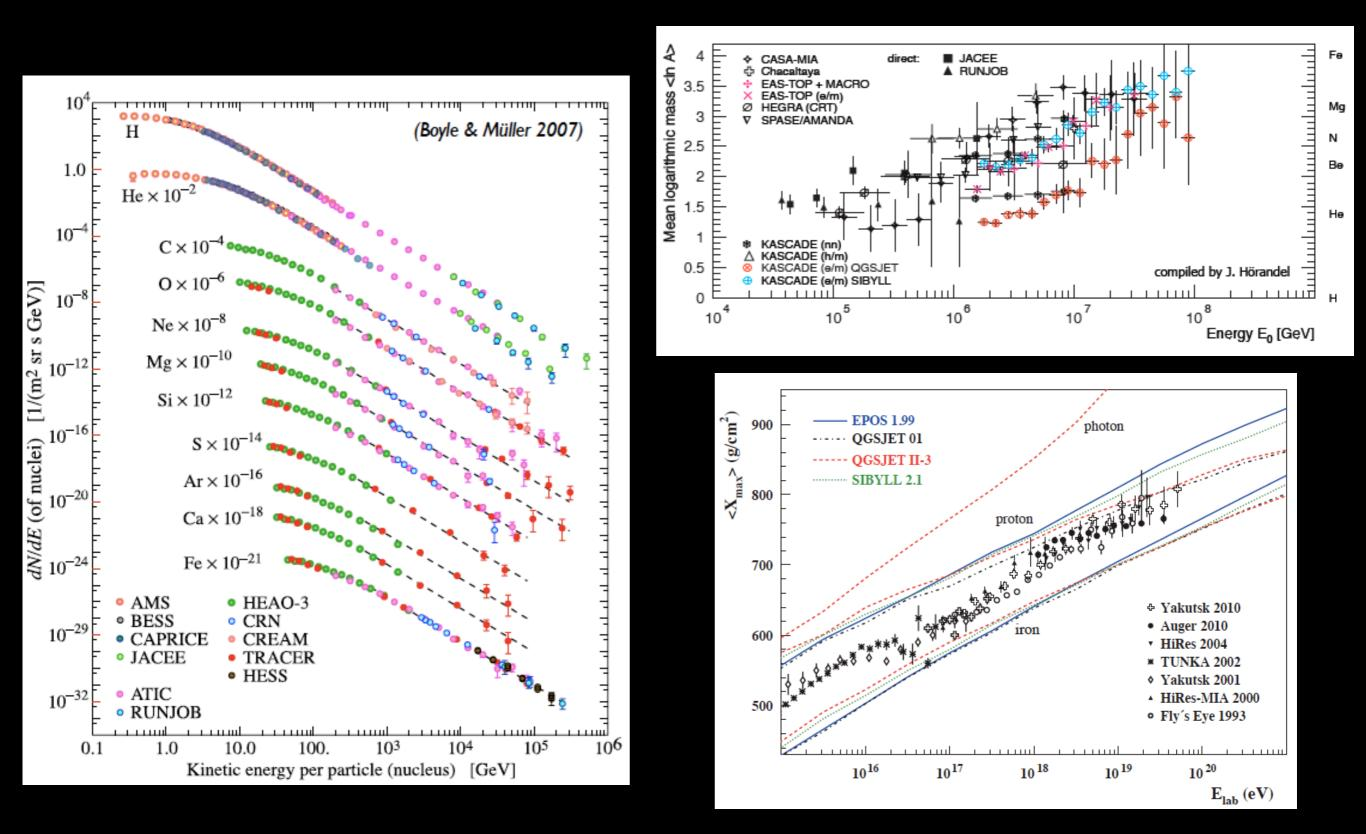
Why do we study cosmic rays? (not only because we are adventurous

or because measurements are challenging ;-)

BECAUSE OF THEIR (AMAZING) ENERGY SPECTRUM



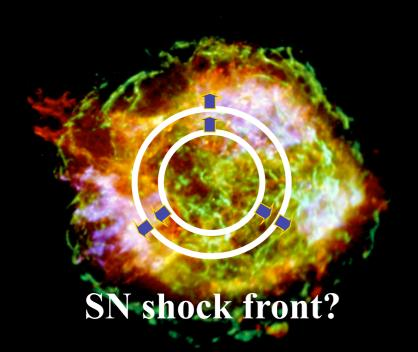
BECAUSE WE DO NOT KNOW WHAT EXACTLY THEY ARE



WELL...WE KNOW QUITE WELL THEIR COMPOSITION AT LOWER ENERGIES

...BUT AT HIGHER ONES THE SITUATION IS STILL QUITE CONFUSED...

BECAUSE WE WOULD LIKE TO IDENTIFY THEIR SOURCES...

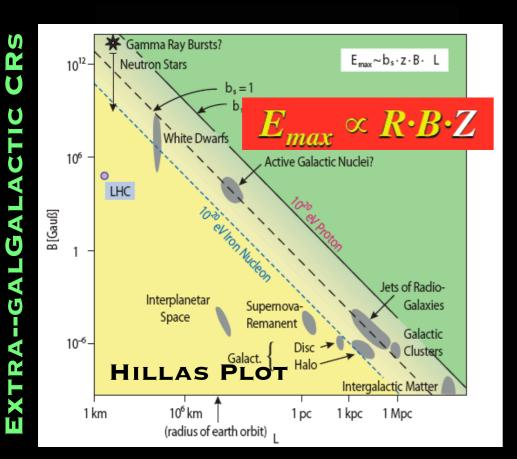


PRODUCTION

Fermi mechanism: diffusive shock acceleration. Natural power law. Cutoff energy of different elements ≈ Z Best candidates: SNR

PROPAGATION

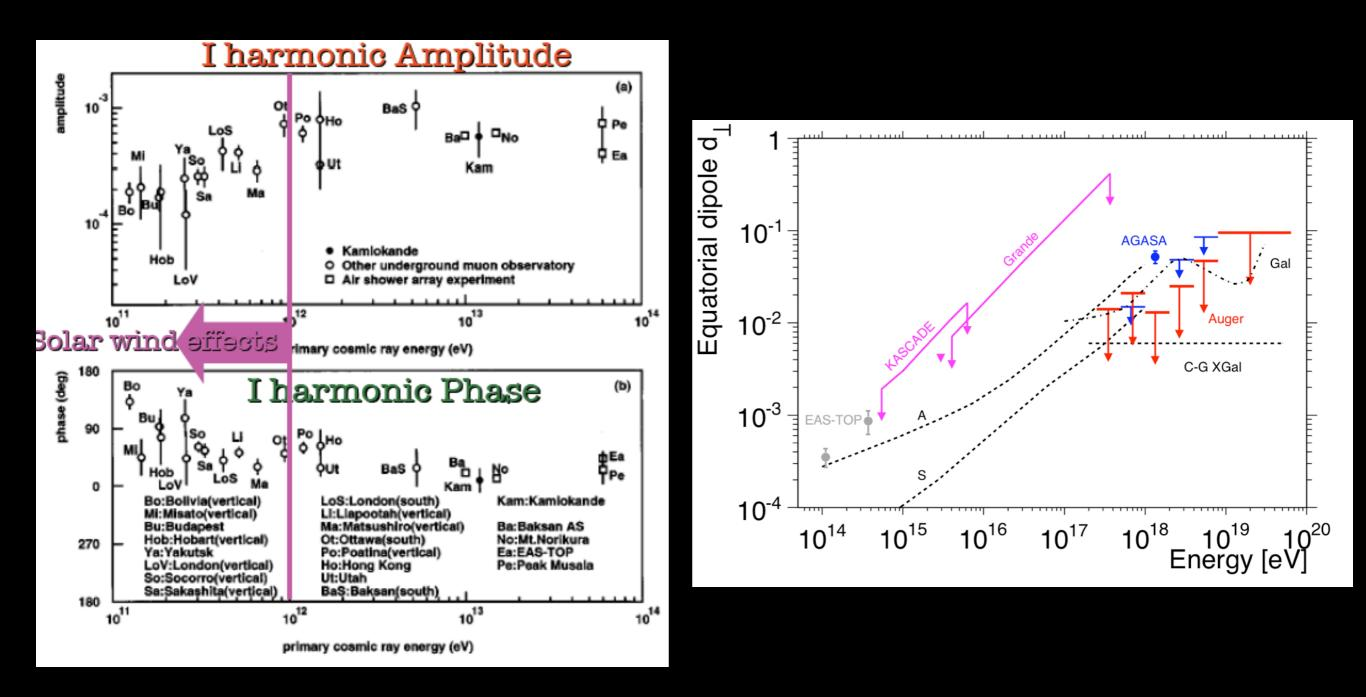
Galactic CRs completely diffused and isotropized by GMF. CR-astronomy not possible. γ-rays and neutrinos smoking-gun



Source size & magnetic field constraint to accelerate CRs to the highest energies: AGNs, GRBs,Radiogalaxies lobes

Highest energy (low-Z) CRs marginally deflected by GMF. CRastronomy possible

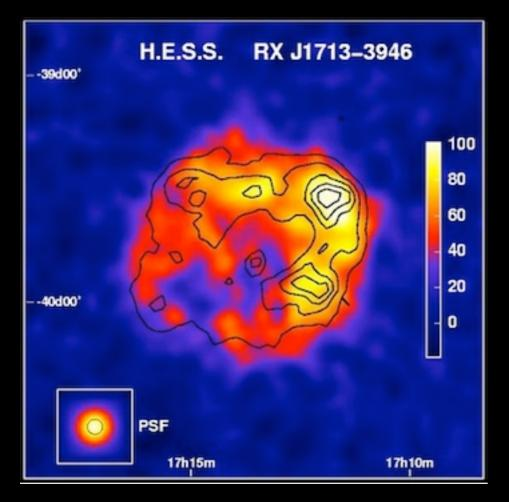
ALTHOUGH WE KNOW THEY ARE QUITE ISOTROPIC...



The distribution of arrival directions of high-energy cosmic rays is remarkably uniform, anisotropy only being detected at the level of less that 0.1%.

....WE MAY HAVE SOME HINTS....

Gammas from SNR: are they from electrons or hadrons?



Will the correlation between Auger events and extragalactic nearby matter be confirmed by other experiments and/or an increased dataset? Do we need a proton/heavy discriminator (gamma-astronomy-like?)

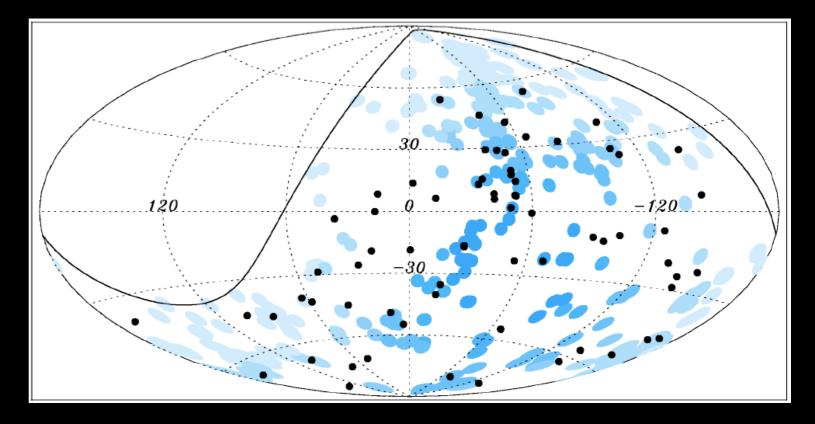


IMAGE OF A **SNR** IN GAMMA (HESS EXPERIMENT)

DISTRIBUTION OF AUGER EVENTS (E>50 EEV) IN THE SKY VS AGNS POSITIONS THANKS FOR LISTENING AND THANKS TO THE ORGANZIERS....